

Corporate Directory

ABN

63 124 706 449

DIRECTORS

Thomas F Percy QC Kenneth Allen Horst Prumm Kasit Phisitkul Hock Hoo Chua

COMPANY SECRETARY

Kenneth Allen

PRINCIPAL OFFICE

Unit 2, 42 Terrace Road EAST PERTH WA 6004

REGISTERED OFFICE

Unit 2, 42 Terrace Road EAST PERTH WA 6004

AUDITORS

RSM Bird Cameron Partners 8 St Georges Terrace Perth WA 6000

SHARE REGISTRY

Security Transfer Registrars Pty Ltd 770 Canning Highway APPLECROSS WA 6153

STOCK EXCHANGE LISTING

Australian Stock Exchange Home Exchange: Perth, Western Australia Code: NME, NMEO

Table of Contents

Directors' report	1
Auditor's independence declaration	11
Independent audit report	12
Directors' declaration	14
Statement of comprehensive income	15
Statement of financial position	16
Statement of changes in equity	17
Cash flow statement	18
Notes to the financial statements	19
Corporate Governance	36
Additional Information	39
Nex Tenement Schedule	41

Directors' Report

The directors of Nex Metals Explorations Ltd submit herewith the financial report for the financial year ended 30 June 2010.

The names of the directors of the company at any time during or since the end of the financial year are:

Name

Thomas F Percy

Kenneth M Allen

Horst Prumm

Kasit Phisitkul

Hock Hoo Chua (appointed 13 September 2010)

Directors Qualifications and Experience

Thomas Percy QC (Chairman) B.Juris., LL.B.

Tom was born in Kalgoorlie where his family ran the Federal Hotel for over 60 years. Tom attended Kalgoorlie Central Primary School later Scotch College in Perth. After graduating from the University of W.A. in 1977 as Bachelor of Jurisprudence and Bachelor of Laws he completed his Articles in Kalgoorlie; where he practiced for he next 10 years. Tom became a partner in the firm Lalor & Co in 1981, and later practiced on his own as a Barrister. He joined the W.A. Bar Association in 1984 and was appointed Queen's Counsel in December 1997. Tom specialises in criminal trials and appeals and has been involved in many prominent cases over the past 25 years. He also has significant experience in mining litigation and Warden's Court cases.

He was a founding member and former Chairman of the Goldfields Credit Union, is currently a National Director of the Australian Lawyers Alliance and is a Director and Life Member of the East Perth Football Club.

Directorships held in other listed entities during the past 3 years:

Aurium Resources Ltd - Non Executive Director - Appointed 2 October 2008, Resigned 25 June 2009.

Kenneth M Allen (Managing Director - Company Secretary) B.Bus (Curtin), PNA, FNTAA. FTIA, FAICD

Ken has been a qualified accountant since 1988 and in his own Public Accounting Practice in Kalgoorlie-Boulder since 1991, and more recently in his Perth Office. He has been involved in mining for over 20 years both directly and via his family's prospecting interests. Ken is a Fellow of the Australian Institute of Company Directors and a Fellow of the Taxation Institute of Australia. Ken brings to the board extensive commercial experience in mining matters as well as a passion for sustainable and balanced environmental issues and practical carbon reductions for the mining industry.

Directorships held in other listed entities during the past 3 years:

Fairstar Resources Ltd - Non Executive Director - Appointed 12 February 2006, Resigned 10 March 2008, Reappointed 7 May 2009.

Horst (Edd) Prumm (Technical Director) B.Sc.

Edd is a Geologist and has been a member of the AUSIMM for more than 20 years. His understanding of orebody morphology and high motivation has resulted in a successful 24 year career in exploration and mining with Australian and International Mining Companies in Western Australia, Africa and South America. He has a broad experience base having worked with a variety of commodities including Gold, Tin, Tantalum, Industrial Minerals and Base Metals.

Edd is the owner operator of the Westonia Magnesite and also consults for Serabi Mining and Macrae Clough in Australia and overseas as the Principal Geologist.

Directorships held in other listed entities during the past 3 years - None.

Kasit Phisitkul (Non-Executive Director) (Master of Public and Private Management (MPPM))

Kasit is of engineering background and a dynamic and successful Managing Director of Kenber Group based in Thailand for over 20 years. Kenber specializes in geological investigation, geotechnical engineering, dam construction and foundation treatment, mining and other related works with scope of business primarily covering Southeast Asian countries. He has various professional and civil functions such as Honorary Adviser to the Thai Senate and several government ministers, Executive Director to the Thai-Chinese Culture and Economy Association and Executive Board member of Maejo University Promotion Committee, among others. He has vast knowledge and extensive government and business connections in the region particularly in the field of mining and geotechnical-engineering works.

Directorships held in other listed entities during the past 3 years - None.

Hock Hoo Chua (Non-Executive Director)

Mr Chua qualified as a professional accountant from the Chartered Institute of Management Accountants in the 90's, his Master of Business Administration (MBA) from Oklahoma City University, USA in 1995, and currently pursuing his Doctorate in Business Administration (DBA) with University of Malaya. Mr Chua distinguished himself in practice in Malaysia as an auditor, licensed liquidator and tax consultant. He is the co-founder of Cheng & Co, one of the largest local chartered accounting firms in Malaysia, and currently is the Managing Partner of Cheng & Co. He is a member of the Malaysia Institute of Accountants, Institute of Certificate Management Accountants (Australia), a Fellow Member of CPA, Australia, Fellow Member of the Chartered Institute of Management Accountants (UK), Malaysia Institute of Taxation, associate member of the Institute of Internal Auditors Malaysia, and member of Malaysian Institute Director. He was the President of the Persatuan Alumni Oklahoma City University Malaysia. He is also the CFP certification member of Financial Planning Association of Malaysia.

Directorships held in other listed entities during the past 3 years – None.

Principal Activities

The principal activity of Nex Metals Explorations Ltd is exploring for gold, copper and nickel.

Operating Result

The loss of the company after taxation for the year ended 30 June 2010 was \$4,805,170 (2009: \$1,977,773).

Dividends Paid or Recommended

No dividends were paid during the year and no recommendation is made as to dividends.

Review of Operations

Kookynie

- Established a JORC-compliant gold inventory of 20.19 million tonnes for 632,000 ounces of gold.
- Determined a 55% gold recovery for the Orient Well Laterite Dump Leach with low reagent usage and indications that recoveries were increasing beyond the 90 day test period; preliminary metallurgy from the Butterfly open pit yielded an average recovery of 63% from a 25mm crush size indicating the potential of a heap leach extraction process for this ore.
- Drilling
 - RAB Drilling at the JJ Laterite 1,301 metres in 188 holes, defined expandable resource
 - RAB Drilling at the Orient Well Laterite 2924 metres in 378 holes, defined expandable resource
 - RC QA/QC Drilling at the Admiral 599 metres in 8 holes, allowed 44% of Admiral Resource to be categorized as a Measured Resource
 - Diamond Drilling at Cosmopolitan 3,134 metres in 10 holes, intersected mineralization 75 metres away from historic workings and returned 1.5 metres of 17.9 g/t in hole NXDD003
 - RC Drilling at Cumberland North 816 metres in 7 holes, intersected quartz reef in 4 holes and returns 1 metre of 3.1 g/t
- Extensive field work included Differential Global Positioning System (DGPS) surveying of historic workings, drill holes, infrastructure and topography, sampling of historic drill spoil and sampling of waste dumps and stockpiles to evaluate potential for heap leach gold extraction.
- Desktop studies included data entry and clean up of the extensive dataset.
- Conceptualized and evaluated the potential of a 'Super-Pit' scenario in the Admiral-Butterfly-King area in which the known deposits could be connected through under-tested zones of mineralization.
- Acquired additional mining, prospecting and exploration leases in the region to further consolidate Nex's dominant land position in the Kookynie area.

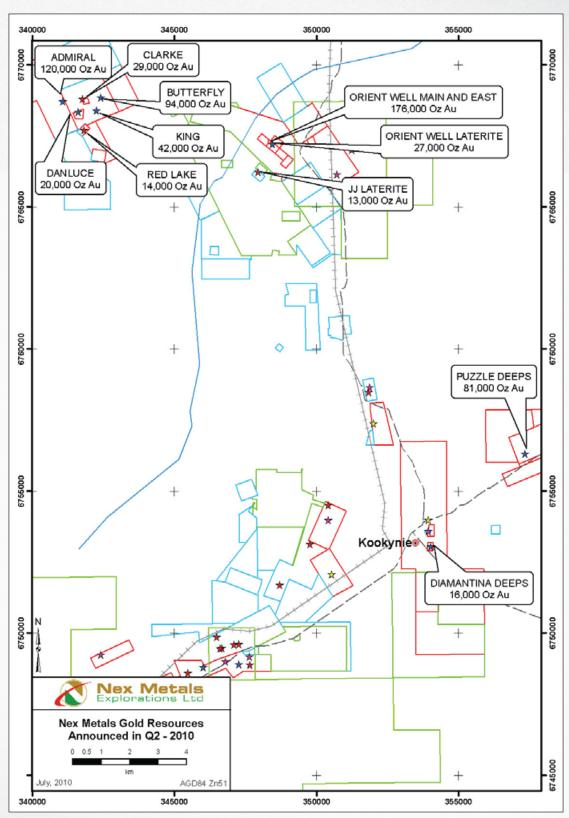


Figure 1. Resource estimate calculations from the Kookynie Gold Project released within the year ending June 30, 2010.

Figure 2. Historic drill highlights from the Admiral-Butterfly area depicting the paucity of drill testing below 35 metres between the historic open pits. The black, dashed lines represent the current structural interpretation of the dolerite-mafic volcanics interaction with through-going shear zones.

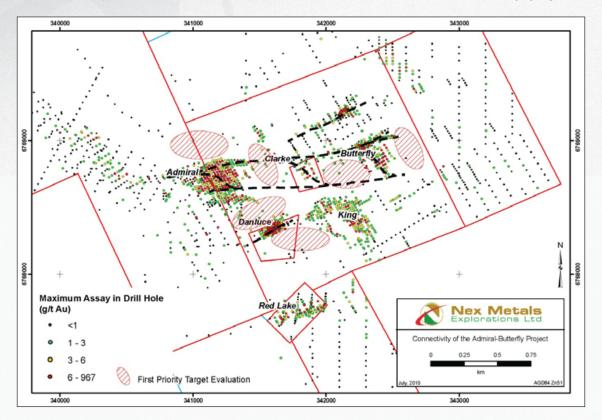
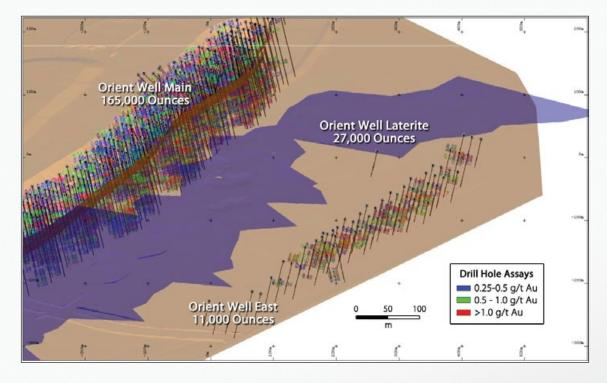


Figure 3. Calculated resources in the Orient Well area including the laterite, the East Lode and ore beneath the floor of the current Orient Well Pit.



Yundamindera

- Drilling
 - RAB Drilling at Landed at Last 2,727 metres in 111 holes, returned minor anomalous gold mineralization and sterilized excellent area for potential heap leach pad or waste dump location
 - RAB Drilling south of Queen of Sheba 196 metres in 5 holes, tested local granite-mafic contact
 - Diamond Drilling at Landed at Last 79.6 metres in 2 holes, designed to verify the tenor, continuity and style of mineralization and provided material for preliminary metallurgical tests
- Comprehensive field work included rock sampling, geological mapping, sampling of historic drill spoil, and surveying of historic workings, drill holes, infrastructure and topography.
- Desktop studies included data entry and clean up of the extensive dataset.

Kalgoorlie West (Binduli)

- · Continuing Desktop review of project.
- · Rationalisation of tenement holdings.

Euro Project (Laverton)

• Project area sold to Crescent Gold Ltd.

Other Project Areas

· Nex Continues to rationalize non core project areas.

Significant Changes in the State of Affairs

Except as otherwise set out in this report, the Directors are unaware of any significant changes in the state of affairs or principal activities of the company that occurred during the period under review.

After Balance Date Events

No matters or circumstance has arisen since 30 June 2010 that has affected, or may significantly affect the Company's operations, the results of those operations, or the Company's state of affairs in future financial years.

Future Developments

Further information on likely developments in the operations of the company has not been included in this report because at this stage the directors believe it would be likely to result in unreasonable prejudice to the company. As Nex Metals Explorations Ltd is listed on the Australian Stock Exchange, it is subject to the continuous disclosure requirements of the ASX Listing Rules which require immediate disclosure to the market of information that is likely to have a material effect on the price or value of Nex Metals Explorations' securities.

Environmental Regulations

The Company is aware of its environmental obligations and acts to ensure its environmental commitments are met. The Directors are not aware of any environmental regulation which has not been complied with.

Directors' meetings

The following table sets out the number of directors' meetings held during the financial year and the number of meetings attended by each director (while they were a director). During the financial year, 4 board meetings and 2 circular resolutions were passed by Directors.

Directors	Board of directors		
	A	В	
Thomas F Percy	4	4	
Kenneth Allen	4	4	
Horst Prumm	4	4	
Kasit Phisitkul	4	4	
Notes			

A - Number of meetings held during the time the director held office during the period.

B - Number of meetings attended.

Being a small executive Board, the Directors are in contact on a regular basis, minimising the requirement for numerous formal meetings throughout the year.

Directors' Share and Option holdings

As at the date of this report the interests of the directors in the shares and options of the Company were:

Director	Ordinary Shares	Options over Ordinary Shares
T Percy	1,000,000	3,500,000
K Allen	7,030,001	5,850,000
H Prumm	2,080,000	4,040,000
K Phisitkul	1,000,000	3,500,000
H Chua	860,000	430,000

Share Options

Unissued ordinary shares of Nex Metals Explorations Ltd under option as at the date of this report are as follows:

Date options granted	Expiry date	Exercise price of options	Number under options
29 May 2008	30 November 2011	\$0.25	38,071,646
6 December 2007	6 December 2011	\$0.25	5,000,000
1 July 2007	30 November 2012	\$0.25	3,000,000
1 July 2007	30 November 2012	\$0.40	1,500,000
1 July 2007	30 November 2012	\$0.50	1,500,000
1 July 2007	30 November 2012	\$0.60	3,000,000
1 July 2007	30 November 2012	\$0.75	3,000,000
1 July 2007	30 November 2012	\$1.00	6,000,000
29 April 2010	30 November 2011	\$0.25	3,585,000
26 August 2010	30 November 2011	\$0.25	1,020,000
			65,676,646

No option holder has any right under the options to participate in any other share issue of the Company or any other entity.

Remuneration Report

The information provided in this remuneration report have been audited as required by Section 308(3C) of the Corporations Act 2001.

(a) Principles used to determine the nature and amount of remuneration

The remuneration policy of Nex Metals Explorations Ltd has been designed to align director and executive objectives with shareholder and business objectives by providing a fixed remuneration component and offering specific long-term incentives based on key performance areas affecting the company's financial results. The board of Nex Metals Explorations Ltd believes the remuneration policy to be appropriate and effective in its ability to attract and retain the best executives and directors to run and manage the company.

The board's policy for determining the nature and amount of remuneration for board members and senior executives of the company is as follows:

The remuneration policy, setting the terms and conditions for the executive directors and other senior executives, was developed by the board. All executives receive a base salary (which is based on factors such as length of service and experience) and superannuation. The board reviews executive packages annually by reference to the company's performance, executive performance and comparable information from industry sectors and other listed companies in similar industries.

The board may exercise discretion in relation to approving incentives, bonuses and options. The policy is designed to attract the highest calibre of executives and reward them for performance that results in long-term growth in shareholder wealth. Executives are also entitled to participate in the employee share and option arrangements.

The directors and executives receive a superannuation guarantee contribution required by the government, which is currently 9%. Some individuals have chosen to sacrifice part of their salary to increase payments towards superannuation.

All remuneration paid to directors and executives is valued at the cost to the company and expensed. Shares given to directors and executives are valued as the difference between the market price of those shares and the amount paid by the director or executive. Options are valued using the Black-Scholes or Binomial methodologies.

The board policy is to remunerate non-executive directors at market rates for comparable companies for time, commitment and responsibilities. The board determines payments to the non-executive directors and reviews their remuneration annually based on market practice, duties and accountability. Independent external advice is sought when required. The maximum aggregate amount of fees that can be paid to non-executive directors is subject to approval by shareholders at the annual general meeting (currently \$350,000). Fees for non-executive directors are not linked to the performance of the economic entity. However, to align directors' interests with shareholder interests, the directors are encouraged to hold shares in the company and are able to participate in employee option plans.

Performance based remuneration

The company has no performance based remuneration component built into director and executive remuneration packages.

The following table shows the gross revenue and losses and share price of the Company at the end of the respective financial years.

	30 June 2010	30 June 2009
Revenue	\$8,168	\$114,856
Net Loss	\$4,805,170	\$1,977,773
Share Price	\$0.18	\$0.15

Company performance, shareholder wealth and directors' and executives' remuneration

The remuneration policy has been tailored to increase goal congruence between shareholders and directors and executives. Currently, this is facilitated through the issue of options to the majority of directors and executives to encourage the alignment of personal and shareholder interests. The company believes this policy will be effective in increasing shareholder wealth. At commencement of mine production, performance based bonuses based on key performance indicators are expected to be introduced.

(b) **Compensation of Key Management Personnel**

The key management personnel of the Company are the Directors. There are no executives, other than Directors, who have the authority and responsibility and responsibility.for planning, directing and controlling the activities of the Company.

Name of Director

Thomas F Percy Chairman

Kenneth Allen Managing Director Horst Prumm Technical Director Kasit Phisitkul Non-Executive Director

Year ended 30 June 2010		Short-term		Post employment	Share-based payments	Total
	Salary & Fees	Consulting	Non Cash	Superannuation	Options	
Directors						
T Percy	37,500	-	2,817	3,375	-	43,692
K Allen	122,004	-	2,817	10,980	-	135,80
H Prumm	24,996	138,063	2,817	2,250	-	168,126
K Phisitkul	25,157	-	2,817	-	-	27,97
	209,657	138,063	11,268	16,605	- "	375,593
Year ended 30 June 2009		Short-term		Post employment	Share-based payments	Total
	Salary & Fees	Consulting	Non Cash	Superannuation	Options	
Directors						
Directors T Percy	50,137	-	-	4,512	-	54,64
	50,137 23,972	- 18,932	-	4,512 2,158	-	
T Percy		- 18,932 -	-		- - -	45,062
T Percy Sharad Nigam *	23,972	- 18,932 - 59,865	-	2,158		54,649 45,062 176,347 96,298
T Percy Sharad Nigam * K Allen	23,972 161,786	-	-	2,158 14,561	- - - -	45,062 176,347

Year ended 30 June 2009		Short-term		Post employment	Share-based payments	Total
	Salary & Fees	Consulting	Non Cash	Superannuation	Options	
Directors						
T Percy	50,137	-	-	4,512	-	54,649
Sharad Nigam *	23,972	18,932	-	2,158	-	45,062
K Allen	161,786	-	-	14,561	-	176,347
H Prumm	33,425	59,865	-	3,008	-	96,298
Shashwat Nigam *	23,972	-	-	2,158	-	26,130
K Phisitkul	33,425	-	-	-	-	33,425
	326,717	78,797	-	26,397	2	431,911

^{*} Resigned 13 February 2009

(c) Share-Based Compensation

On 1 July 2007, 18,000,000 options were granted to Directors of the Company. All options expire on 30 November 2012. The options immediately vested and there are no performance standards or employment period required before exercise can take place. Details of the options granted are as follows:

	No. of options	Value per option	Total
		(cents)	\$
Directors options exercisable at 25 cents each	3,000,000	13.01	390,159
Directors options exercisable at 40 cents each	1,500,000	9.67	145,040
Directors options exercisable at 50 cents each	1,500,000	8.13	122,013
Directors options exercisable at 60 cents each	3,000,000	6.95	208,352
Directors options exercisable at 75 cents each	3,000,000	5.60	168,020
Directors options exercisable at \$1.00 cents each	6,000,000	4.09	245,316
	18,000,000		1,278,900

The share options issued in the year ended 30 June 2008 have been valued using the Black Scholes valuation method and the following assumptions:

Share price 25 cents

Exercisable 25 cents to \$1.00 per above

Risk free interest rate 6.11% Volatility 50%

Time to expiry 5 years and 2 months

No options were granted as compensation during the year ended 30 June 2010 (2009: Nil).

(d) Service agreements

The agreements related to remuneration are set out below

- i. The Company has entered into an executive services agreement with Kenneth Malcolme Allen whereby the Company has agreed to employ Kenneth Malcolme Allen as managing director for a period of 4 years commencing on 6 December 2007 on a salary of \$220,000 per annum (exclusive of superannuation) and a fully maintained motor vehicle (up to the value of \$24,000 per year). In October 2008, Mr Allen agreed to reduce his total remuneration by 50% effective October 2008 until further notice.
- ii. The Company has entered into a letter agreement with Horst Edmund Prumm whereby the Company has agreed to pay Horst Edmund Prumm \$50,000 per annum, payable monthly in arrears, for acting as a non-executive director of the Company in addition to consulting services provided by Horst Edmund Prumm to the Company at the request of the Company on normal terms and conditions. In October 2008 Mr Prumm agreed to reduce his base remuneration by 50% effective October 2008 until further notice.
- iii. The company has entered into a letter agreement with Thomas Francis Percy whereby the Company has agreed to pay Thomas Francis Percy director's fees of \$75,000 per annum, plus statutory entitlements, payable monthly in arrears, for acting as the non-executive chairman of the Company. In October 2008 Mr Percy agreed to reduce his base remuneration by 50% effective October 2008 until further notice.
- iv. The Company has entered into a letter agreement with Kasit Phisitkul whereby the Company has agreed to pay Kasit Phisitkul \$50,000 per annum, plus statutory entitlements, payable monthly in arrears, for acting as a non-executive director of the Company. In October 2008 Mr Phisitkul agreed to reduce his base remuneration by 50% effective October 2008 until further notice.

Indemnification of Officers and Auditors

During the financial period, the Company paid a premium in respect of a contract of insurance insuring the directors and officers of the Company against certain liabilities specified in the contract. The contract prohibits disclosure of the nature of the liabilities insured and the amount of the premium.

Non-Audit Services

The directors are satisfied that the provision of non-audit services, during the period, by the auditor or a related practice of the auditor is compatible with the general standard of independence for auditors imposed by the Corporations Act 2001.

The directors are also satisfied that the provision of non-audit services by the auditor, as set out in note 5 to the financial statements, did not compromise the auditor independence requirements of the Corporations Act 2001 for the following reasons:

- All non-audit services have been reviewed by the Board of Directors to ensure they do not impact the impartiality and objectivity of the auditor, and
- None of the services undermine the general principles relating to auditor's independence as set out in APES110: Code of Ethics for Professional Accountants.

A copy of the auditor's independence declaration as required under section 307C of the Corporations Act 2001 is included in this Financial Report.

Details of amounts paid or payable to the auditor, RSM Bird Cameron Partners, for audit and non-audit services provided during the year are set out in note 5 to the financial statements.

Proceedings on Behalf of the Company

No person has applied for leave of Court to bring proceedings on behalf of the Company or intervene in any proceedings to which the Company is party for the purpose of taking responsibility on behalf of the Company for all or part of those proceedings.

The Company was not a party to any such proceedings during the year.

Signed in accordance with a resolution of the Board of Directors.

Kenneth Allen

Managing Director

Perth, 30 September 2010

Auditor's Independence Declaration

RSM Bird Cameron Partners

Chartered Accountants

RSM Bird Cameron Partners 8 St Georges Terrace Perth WA 6000 GPO Box R1253 Perth WA 6844 T+61 8 9261 9100 F+61 8 9261 9111 www.rsmi.com.au

AUDITOR'S INDEPENDENCE DECLARATION

As lead auditor for the audit of the financial report of Nex Metals Explorations Ltd for the year ended 30 June 2010, I declare that, to the best of my knowledge and belief, there have been no contraventions of:

- the auditor independence requirements of the Corporations Act 2001 in relation to the audit; and
- (ii) any applicable code of professional conduct in relation to the audit.

Perth, WA

Dated: 30 Aprember 2010

J A KOMNINOS

RSM BIRD CAMERON PARTNERS ered Accountants

Partner

Liability limited by a scheme approved under Professional Standards Legislation

Major Offices in: Perth, Sydney, Melbourne, Adelaide and Canberra ABN 36 965 185 036

RSM Bird Cameron Partners is an independent member firm of RSM international, an affiliation of independent accounting and consulting firms. RSM International is the name given to a network of independent accounting and consulting firms each of which practises in its own right. RSM International does not exist in any jurisdiction as a separate legal entity.



Independent Auditor's Report

RSM: Bird Cameron Partners

Chartered Accountants

RSM Bird Cameron Partners 8 St George's Terrace Perth WA 6000 GPO Box R1255 Perth WA 6844 T +61 8 9261 9100 F +61 8 9261 9111 www.rsmi.com.au

INDEPENDENT AUDITOR'S REPORT

TO THE MEMBERS OF

NEX METALS EXPLORATIONS LTD

Report on the Financial Report

We have audited the accompanying financial report of Nex Metals Explorations Ltd, which comprises the statement of financial position as at 30 June 2010, and the statement of comprehensive income, statement of changes in equity and statement of cash flows for the year then ended, a summary of significant accounting policies, other explanatory notes and the directors' declaration of the company.

Directors' Responsibility for the Financial Report

The directors of the company are responsible for the preparation and fair presentation of the financial report in accordance with Australian Accounting Standards (including the Australian Accounting Interpretations) and the Corporations Act 2001. This responsibility includes establishing and maintaining internal control relevant to the preparation and fair presentation of the financial report that is free from material misstatement, whether due to fraud or error; selecting and applying appropriate accounting policies; and making accounting estimates that are reasonable in the circumstances. In Note 2, the directors also state, in accordance with Accounting Standard AASB 101 Presentation of Financial Statements, that compliance with the Australian equivalents to International Financial Reporting Standards ensures that the financial report, comprising the consolidated financial statements and notes, complies with International Financial Reporting Standards.

Auditor's Responsibility

Our responsibility is to express an opinion on the financial report based on our audit. We conducted our audit in accordance with Australian Auditing Standards. These Auditing Standards require that we comply with relevant ethical requirements relating to audit engagements and plan and perform the audit to obtain reasonable assurance whether the financial report is free from material misstatement.

An audit involves performing procedures to obtain audit evidence about the amounts and disclosures in the financial report. The procedures selected depend on the auditor's judgement, including the assessment of the risks of material misstatement of the financial report, whether due to fraud or error. In making those risk assessments, the auditor considers internal control relevant to the entity's preparation and fair presentation of the financial report in order to design audit procedures that are appropriate in the circumstances, but not for the purpose of expressing an opinion on the effectiveness of the entity's internal control. An audit also includes evaluating the appropriateness of accounting policies used and the reasonableness of accounting estimates made by the directors, as well as evaluating the overall presentation of the financial report.

We believe that the audit evidence we have obtained is sufficient and appropriate to provide a basis for our audit opinions.

Auditor's Independence Declaration

In conducting our audit, we have complied with the independence requirements of the Corporations Act 2001.

Liability limited by a scheme approved under Professional Standards Legislation

Major Offices in: Perth, Sydney, Melbourne, Adelaide and Canberra ABN 36 965 185 036 RSM Bird Cameron Partners is an independent member firm of RSM international, an affiliation of independent accounting and consulting firms. RSM International is the name given to a network of independent accounting and consulting firms each of which practises in its own right. RSM International does not exist in any jurisdiction as a separate legal entity.



Independent Auditor's Report (continued)

RSM Bird Cameron Partners

Chartered Accountants

Auditor's Opinion

In our opinion:

- (a) the financial report of Nex Metals Explorations Ltd is in accordance with the Corporations Act 2001, including:
 - giving a true and fair view of the company's financial position as at 30 June 2010 and of its performance for the year ended on that date; and
 - (ii) complying with Australian Accounting Standards (including the Australian Accounting Interpretations) and the Corporations Regulations 2001; and
- (b) the financial report also complies with International Financial Reporting Standards as disclosed in Note 2.

Material Uncertainty Regarding Continuation as a Going Concern

Without qualifying our opinion, we draw attention to Note 2 in the financial report, which indicates that the company incurred a net loss of \$4,805,170 (2009: \$1,977,773) and had cash outflows from operating activities of \$3,412,535 (2009:\$1,206,796) during the year ended 30 June 2010 and, as of that date, the company had net current assets of \$31,115 (2009: \$3,162,546). These conditions, along with other matters as set forth in Note 2 indicate the existence of a material uncertainty, which may cast significant doubt about the company's ability to continue as a going concern and, therefore, whether it will realise its assets and extinguish its liabilities in the normal course of business and at the amounts stated in the financial report.

Report on the Remuneration Report

We have audited the Remuneration Report which is included within the directors' report for the financial year ended 30 June 2010. The directors of the company are responsible for the preparation and presentation of the Remuneration Report in accordance with section 300A of the Corporations Act 2001. Our responsibility is to express an opinion on the Remuneration Report, based on our audit conducted in accordance with Australian Auditing Standards.

Auditor's Opinion

In our opinion the Remuneration Report of Nex Metals Explorations Ltd for the financial year ended 30 June 2010 complies with section 300A of the Corporations Act 2001.

Perth, WA Dated: 30 September 2010

JA KOMNINOS Partner

d Accountants

lant CAMERON PARTNERS

Directors' Declaration

The directors of the Company declare that:

- 1. The financial statements and notes set out on pages 15 to 35 are in accordance with the Corporations Act 2001, including:
 - (a) complying with Australian Accounting Standards, including the Interpretations, and the Corporations Regulations 2001;
 - (b) giving a true and fair view of the Company's financial position as at 30 June 2010 and of its performance for the year then ended;
- 2. In the directors' opinion there are reasonable grounds to believe that the Company will be able to pay its debts as and when they become due and payable.
- 3. The financial statements and notes thereto also comply with International Financial Reporting Standards, as disclosed in Note 1; and
- 4. The Directors have been given the declarations required by Section 295A of the Corporations Act 2001.

This declaration is made in accordance with a resolution of the Board of Directors.

Kenneth Allen

Director

Date: 30 September 2010

Statement of Comprehensive Income For The Year Ended 30 June 2010

	Note	30 June 2010	30 June 2009
	Note	30 Julie 2010	30 Julie 2009
		\$	\$
Revenue	3(a)	8,168	114,856
Other income	3(b)	331,576	48,153
Occupancy expenses		(34,372)	(17,261)
Administration expenses		(316,191)	(126,927)
Consultants expenses		(184,280)	(126,904)
Depreciation	3(c)	(160,201)	(23,678)
Employment and contractor expenses		(668,617)	(482,887)
Other operating expenses		(10,846)	(18,443)
Travel expenses		(80,016)	(48,273)
Exploration and evaluation expenses		(2,452,891)	(587,405)
Tenement acquisition expenses written off		(1,056,250)	(709,004)
Loss on disposal of tenements		(181,250)	-
Share based payment	21	-	-
Loss before income tax expense		(4,805,170)	(1,977,773)
Income tax expense		-	<u>-</u>
Loss for the year		(4,805,170)	(1,977,773)
Other comprehensive income		-	_
Total comprehensive income for the year		(4,805,170)	(1,977,773)
		(/****/	X P Y Y
Loss per share:			
Basic (cents per share)	14	(5.52) cents	(2.57) cents
Diluted (cents per share)		(5.52) cents	(2.57) cents

Statement of Financial Position As at 30 June 2010

	Note	30 June 2010	Note 30 June 2010	Note 30 June 2010 30 Jur	30 June 2009
		\$	\$		
Current assets					
Cash and cash equivalents	19(a)	443,973	3,194,256		
Trade and other receivables	6	61,574	190,091		
Other financial assets	7	56,456	55,018		
Total current assets	_	562,003	3,439,365		
Non-current assets					
Property, plant and equipment	8	652,509	296,748		
Exploration and evaluation expenditure	9	2,829,714	3,942,164		
Total non-current assets	_	3,482,223	4,238,912		
Total assets	<u>-</u> -	4,044,226	7,678,277		
Current liabilities					
Trade and other payables	10	530,888	276,819		
Total current liabilities	<u> </u>	530,888	276,819		
Total liabilities	<u> </u>	530,888	276,819		
Net assets	<u> </u>	3,513,338	7,401,458		
Equity					
Contributed equity	11(a)	10,771,207	9,854,157		
Option reserve	12	2,234,964	2,234,964		
Accumulated losses	13	(9,492,833)	(4,687,663)		
Total equity		3,513,338	7,401,458		

Statement Of Changes in Equity For the Year Ended 30 June 2010

	Ordinary Shares	Option Reserve	Accumulated Losses	Total Equity
	\$	\$	\$	
Balance at 1 July 2008	7,901,657	2,237,719	(2,709,890)	7,429,486
Loss for the year	-	-	(1,977,773)	(1,977,773
Other comprehensive income	-	-	-	
Total comprehensive income for the year	-	-	(1,977,773)	(1,977,773
Transactions with owners in their capacity as	owners			
Issue of shares in consideration for exploration exp	enses 1,950,000	-	-	1,950,000
Issue of options – Adjustment to balance	-	(255)	<u>-</u>	(255
Conversion of options	2,500	(2,500)	-	
Total contributions by owners	1,952,500	(2,755)	-	1,949,745
Balance at 30 June 2009	9,854,157	2,234,964	(4,687,663)	7,401,458
Balance at 1 July 2009	9,854,157	2,234,964	(4,687,663)	7,401,458
Loss for the year	_	_	(4,805,170)	(4,805,170
Other comprehensive income	-	-	-	
Total comprehensive income for the year	-	-	(4,805,170)	(4,805,170
Transactions with owners in their capacity as	owners			
Issue of shares for working capital	717,000	-	-	717,000
Issue of shares in consideration for tenement acqu	isition 100,050	-	<u>-</u>	100,050
Conversion of options	100,000	-	-	100,000
Total contributions by owners	917,050	-	-	917,050
Balance at 30 June 2010	10,771,207	2,234,964	(9,492,833)	3,513,338

Cash Flow Statement For the Year Ended 30 June 2010

	Note	30 June 2010	30 June 2009
		\$	\$
Cash flows from operating activities			
Payments to suppliers and employees		(3,439,423)	(1,321,652)
Sundry receipts		18,720	-
Interest received		8,168	114,856
Net cash used in operating activities	19(b)	(3,412,535)	(1,206,796)
Cash flows from investing activities			
Payments for acquisition of mineral interests		(145,000)	(348,414)
Payments for plant and equipment		(1,095,112)	(146,874)
Proceeds from disposal of tenements		120,000	-
Proceeds from disposal of plant and equipment		887,364	-
Net cash used in investing activities	<u> </u>	(232,748)	(495,288)
Cash flows from financing activities			
Proceeds from issues of equity securities		895,000	2,500
Payment for share issue costs		-	-
Net cash provided by financing activities		895,000	2,500
Net increase in cash and cash equivalents		(2,750,283)	(1,699,584)
Cash and cash equivalents at the beginning of the period		3,194,256	4,893,840
Cash and cash equivalents at the end of the period	19(a)	443,973	3,194,256

Notes To The Financial Statements For the Year Ended 30 June 2010

1. Corporate Information

The financial report of Nex Metals Explorations Ltd (the Company) for the year ended 30 June 2010 was authorised for issue in accordance with a resolution of the directors on 30 September 2010.

Nex Metals Explorations Ltd is a company limited by shares incorporated in Australia whose shares are publicly traded on the Australian Stock Exchange. The nature of the operations and principal activities of the Company are the exploration for gold, copper, and nickel.

2. Summary of Significant Accounting Policies

Basis of preparation

The financial report is a general purpose financial report that has been prepared in accordance with Australian Accounting Standards (including the Australian Accounting Interpretations), other authoritative pronouncements of the Australian Accounting Standards Board and the Corporation Act 2001.

Australian Accounting Standards set out accounting policies that the AASB has concluded would result in a financial report containing relevant and reliable information about transactions, events and conditions. Compliance with Australian Accounting Standards ensures that the financial statements and notes also comply with International Financial Reporting Standards. Material accounting policies adopted in the preparation of this financial report are presented below and have been consistently applied unless otherwise stated.

Going concern

As disclosed in the financial statements, the Company recorded a loss of \$4,805,170 (2009: \$1,977,773) and net cash outflows from operating activities of \$3,412,535 (2009: \$1,206,796) for the year ended 30 June 2010. The Company at balance date had net current assets of \$31,115 (2009: \$3,162,546). These financial conditions indicate significant uncertainty whether the Company will continue as a going concern and, therefore, whether it will realise its assets and extinguish its liabilities in the normal course of business and at the amounts stated in the financial report.

The Directors believe, after taking account of these financial conditions, that the going concern basis of accounting for the Company is appropriate, which has been determined after consideration of the following factors:

- In August 2010, the Company issued a further 1,260,000 shares, raising approximately \$220,500 in working capital.
- The Company is currently negotiating with various sophisticated investors to secure equity capital of up to \$5 million. The Company has scheduled a general meeting to allow the issue of this capital under the Corporations Act 2001.
- The Company is in advanced stages of development of infrastructure and capabilities to commence profitable mining operations at its Kookynie tenements. This is estimated to generate positive cashflows in 2011.
- Whilst the Directors are confident in securing funds, if sufficient funding is not raised, the Board is able to reduce the Company's ongoing costs and commitments accordingly and, if necessary, will sell or farm out projects as required, to enable it to meet its ongoing commitments.

Accordingly, the Directors believe that the Company will obtain sufficient cash flows to enable it to continue as a going concern and that it is appropriate to adopt that basis of accounting in the preparation of the financial statements.

The financial report does not include any adjustments relating to the amounts or classification of recorded assets or liabilities that might be necessary if the company does not continue as a going concern.

The financial report has been prepared on an accruals basis and is based on historical costs, modified, where applicable, by the measurement at fair value of selected non-current assets, financial assets and financial liabilities.

(a) Cash and cash equivalents

Cash and cash equivalents comprise cash on hand, cash in banks and investments in money market instruments, net of outstanding bank overdrafts.

(b) Employee benefits

Provision is made for benefits accruing to employees in respect of wages and salaries, annual leave, and sick leave when it is probable that settlement will be required and they are capable of being measured reliably.

Provisions made in respect of employee benefits expected to be settled within 12 months, are measured at their nominal values using the remuneration rate expected to apply at the time of settlement.

Provisions made in respect of employee benefits which are not expected to be settled within 12 months are measured as the present value of the estimated future cash outflows to be made by the entity in respect of services provided by employees up to reporting date.

Notes to the Financial Statements for the year ended 30 June 2010 Continued

Summary of Significant Accounting Policies Continued

(c) Financial assets

Investments are recognised and derecognised on trade date where purchase or sale of an investment is under a contract whose terms require delivery of the investment within the timeframe established by the market concerned, and are initially measured at fair value, net of transaction costs

Subsequent to initial recognition, investments in subsidiaries are measured at cost.

Other financial assets are classified into the following specified categories: financial assets 'at fair value through profit or loss', 'available-for-sale' financial assets, and 'loans and receivables'. The classification depends on the nature and purpose of the financial assets and is determined at the time of initial recognition.

Available-for-sale financial assets

Shares and options held by the company are classified as being available-for-sale and are stated at fair value less impairment. Gains and losses arising from changes in fair value are recognised directly in the available-for-sale revaluation reserve, until the investment is disposed of or is determined to be impaired, at which time the cumulative gain or loss previously recognised in the available-for-sale revaluation reserve is included in statement of comprehensive income for the period.

Financial assets at fair value through profit or loss

The Company classifies certain shares as financial assets at fair value through profit or loss. Financial assets held for trading purposes are classified as current assets and are stated at fair value, with any resultant gain or loss recognised in the statement of comprehensive income.

Loans and receivables

Trade receivables, loans, and other receivables are recorded at amortised cost less impairment.

(d) Financial instruments issued by the company

Debt and equity instruments

Debt and equity instruments are classified as either liabilities or as equity in accordance with the substance of the contractual arrangement.

Transaction costs on the issue of equity instruments

Transaction costs arising on the issue of equity instruments are recognised directly in equity as a reduction of the proceeds of the equity instruments to which the costs relate. Transaction costs are the costs that are incurred directly in connection with the issue of those equity instruments and which would not have been incurred had those instruments not been issued.

(e) Goods and services tax

Revenues, expenses and assets are recognised net of the amount of goods and services tax (GST), except:

- i. where the amount of GST incurred is not recoverable from the taxation authority, it is recognised as part of the cost of acquisition of an asset or as part of an item of expense; or
- ii. for receivables and payables which are recognised inclusive of GST;

The net amount of GST recoverable from, or payable to, the taxation authority is included as part of receivables or payables.

Cash flows are included in the statement of cash flows on a gross basis. The GST component of cash flows arising from investing and financing activities which is recoverable from, or payable to, the taxation authority is classified as operating cash flows.

(f) Impairment of assets

At each reporting date, the Company reviews the carrying amounts of its tangible and intangible assets to determine whether there is any indication that those assets have suffered an impairment loss. If any such indication exists, the recoverable amount of the asset is estimated in order to determine the extent of the impairment loss (if any). Where the asset does not generate cash flows that are independent from other assets, the consolidated entity estimates the recoverable amount of the cash-generating unit to which the asset belongs.

Intangible assets with indefinite useful lives and intangible assets not yet available for use are tested for impairment annually and whenever there is an indication that the asset may be impaired.

Recoverable amount is the higher of fair value less costs to sell and value in use. In assessing value in use, the estimated future cash flows are discounted to their present value using a pre-tax discount rate that reflects current market assessments of the time value of money and the risks specific to the asset for which the estimates of future cash flows have not been adjusted.

If the recoverable amount of an asset (or cash-generating unit) is estimated to be less than its carrying amount, the carrying amount of the asset (cash-generating unit) is reduced to its recoverable amount. An impairment loss is recognised in the statement of comprehensive income immediately, unless the relevant asset is carried at fair value, in which case the impairment loss is treated as a revaluation decrease.

Summary of Significant Accounting Policies Continued

(f) Impairment of assets (continued)

Where an impairment loss subsequently reverses, the carrying amount of the asset (cash-generating unit) is increased to the revised estimate of its recoverable amount, but only to the extent that the increased carrying amount does not exceed the carrying amount that would have been determined had no impairment loss been recognised for the asset (cash-generating unit) in prior years. A reversal of an impairment loss is recognised in statement of comprehensive income immediately, unless the relevant asset is carried at fair value, in which case the reversal of the impairment loss is treated as a revaluation increase.

(g) Income tax

Current tax

Current tax is calculated by reference to the amount of income tax payable or recoverable in respect of the taxable profit or tax loss for the period. It is calculated using tax rates and tax laws that have been enacted or substantively enacted by reporting date. Current tax for current and prior periods is recognised as a liability (or asset) to the extent that it is unpaid (or refundable).

Deferred tax

Deferred tax is accounted for using the comprehensive balance sheet liability method in respect of temporary differences arising from differences between the carrying amount of assets and liabilities in the financial statements and the corresponding tax base of those items.

In principle, deferred tax liabilities are recognised for all taxable temporary differences. Deferred tax assets are recognised to the extent that it is probable that sufficient taxable amounts will be available against which deductible temporary differences or unused tax losses and tax offsets can be utilised. However, deferred tax assets and liabilities are not recognised if the temporary differences giving rise to them arise from the initial recognition of assets and liabilities (other than as a result of a business combination) which affects neither taxable income nor accounting profit. Furthermore, a deferred tax liability is not recognised in relation to taxable temporary differences arising from goodwill.

Deferred tax liabilities are recognised for taxable temporary differences arising on investments in subsidiaries, branches, associates and joint ventures except where the entity is able to control the reversal of the temporary differences and it is probable that the temporary differences will not reverse in the foreseeable future. Deferred tax assets arising from deductible temporary differences associated with these investments and interests are only recognised to the extent that it is probable that there will be sufficient taxable profits against which to utilise the benefits of the temporary differences and they are expected to reverse in the foreseeable future.

Deferred tax assets and liabilities are measured at the tax rates that are expected to apply to the period(s) when the asset and liability giving rise to them are realised or settled, based on tax rates (and tax laws) that have been enacted or substantively enacted by reporting date. The measurement of deferred tax liabilities and assets reflects the tax consequences that would follow from the manner in which the entity expects, at the reporting date, to recover or settle the carrying amount of its assets and liabilities.

Deferred tax assets and liabilities are offset when they relate to income taxes levied by the same taxation authority and the entity intends to settle its current tax assets and liabilities on a net basis.

Current and deferred tax for the period

Current and deferred tax is recognised as an expense or income in the statement of comprehensive income, except when it relates to items credited or debited directly to equity, in which case the deferred tax is also recognised directly in equity, or where it arises from the initial accounting for a business combination, in which case it is taken into account in the determination of goodwill or excess.

(h) Exploration and Evaluation Expenditure

Identifiable exploration assets acquired are recognised as assets at their cost of acquisition. Subsequent exploration and evaluation costs related to an area of interest are written off as incurred except they may be carried forward as an item in the balance sheet where the rights of tenure of an area are current and one of the following conditions is met:

- · the costs are expected to be recouped through successful development and exploitation of the area of interest, or alternatively, by its sale; and
- exploration and/or evaluation activities in the area of interest have not at the reporting date reached a stage which permits a reasonable assessment of the existence or otherwise of economically recoverable reserves, and active and significant operations in, or in relation to, the area of interest are continuing.

Acquired exploration assets are not written down below acquisition cost until such time as the acquisition cost is not expected to be recovered through use or sale.

(i) Operating cycle

The operating cycle of the entity coincides with the annual reporting cycle.

(i) Pavables

Trade payables and other accounts payable are recognised when the entity becomes obliged to make future payments resulting from the purchase of goods and services.

Notes to the Financial Statements for the year ended 30 June 2010 Continued

Summary of Significant Accounting Policies Continued

(k) Presentation currency

The entity operates entirely within Australia and the presentation currency is Australian dollars.

(I) Plant and equipment

Each class of property, plant and equipment is carried at cost or fair value less, where applicable, any accumulated depreciation. The carrying amount of plant and equipment is reviewed annually by directors to ensure it is not in excess of the recoverable amount from these assets.

Depreciation

The depreciable amount of all fixed assets is depreciated on a diminishing value basis over their useful lives to the Company commencing from the time the asset is held ready for use. The depreciation rates used for each class of depreciable assets are:

Plant and office equipment 6.67% to 100% Motor Vehicle 13.33% to 30%

(m) Provisions

Provisions are recognised when the consolidated entity has a present obligation, the future sacrifice of economic benefits is probable, and the amount of the provision can be measured reliably.

The amount recognised as a provision is the best estimate of the consideration required to settle the present obligation at reporting date, taking into account the risks and uncertainties surrounding the obligation. Where a provision is measured using the cashflows estimated to settle the present obligation, its carrying amount is the present value of those cashflows.

When some or all of the economic benefits required to settle a provision are expected to be recovered from a third party, the receivable is recognised as an asset if it is virtually certain that recovery will be received and the amount of the receivable can be measured reliably.

(n) Revenue recognition

Interest revenue

Interest revenue is recognised on a time proportionate basis that takes into account the effective yield on the financial asset.

(o) Equity based compensation

The Company expenses equity based compensation such as share and option issues after ascribing a fair value to the shares and/or options issued. If options vest at date of grant, the expense is taken up at date of grant and a corresponding Option Reserve is credited.

(p) Contributed equity

Contributed equity is recognised at the fair value of the consideration received by the Company. Any transaction costs on the issue of shares are recognised directly in equity as a reduction of the share proceeds received.

(q) Leases

Leases of fixed assets where substantially all the risks and benefits incidental to the ownership of the asset, but not the legal ownership, that it transferred to the company, are classified as finance leases.

Finance leases are capitalised by recording an asset and a liability at the lower of the amounts equal to the fair value of the leased property or the present value of the minimum lease payments, including any guaranteed residual values. Lease payments are allocated between the reduction of the lease liability and the lease interest expense for the period.

Leased assets are depreciated on a straight-line basis over the shorter of their estimated useful lives or the lease term.

Lease payments for operating leases, where substantially all the risks and benefits remain with the lessor, are charged as expenses in the periods in which they are incurred.

Lease incentives under operating leases are recognised as a liability and amortised on a straight-line basis over the life of the lease term.

(r) Earnings per share

Basic earnings per share is calculated as a net profit attributable to members, adjusted to exclude any costs of servicing equity (other than dividends) and preference share dividends, divided by the weighted average number of ordinary shares, adjusted for any bonus element.

Diluted earnings per share is calculated as net profit attributable to members, adjusted for:

- costs of servicing equity (other than dividends) and preference share dividends;
- · the after tax effect of dividends and interest associated with dilutive potential ordinary shares that have been recognised as expenses; and

Other non-discretionary changes in revenues or expenses during the period that would result from the dilution of potential ordinary shares; divided by the weighted average number of ordinary shares and dilutive potential ordinary shares, adjusted for any bonus element.

Summary of Significant Accounting Policies Continued

(s) Critical accounting judgments, estimates and assumptions

The preparation of financial statements in conformity with AIFRS required the use of certain critical estimates. It also requires management to exercise its judgment in the process of applying the Company's accounting policies. The areas involving a higher degree of judgment or complexity, or areas where assumptions and estimates are significant to the financial statements are:

Share based payment transactions

The Company measures the cost of equity-settled transactions with employees by reference to the fair value of the equity instruments at the date at which they are granted. The fair value is determined by an internal valuation using a Black-Scholes option pricing model.

Exploration and evaluation costs

Exploration and evaluation costs are written off in the year they are incurred apart from acquisition costs which are carried forward where right of tenure of the area of interest is current.

These costs are carried forward in respect of an area that has not at balance sheet date reached a stage that permits reasonable assessment of the existence of economically recoverable reserves.

(t) Adoption of New and Revised Accounting Standards

During the current year the Company adopted all of the new and revised Australian Accounting Standards and Interpretations applicable to its operations which became mandatory.

The adoption of these standards has impacted the recognition, measurement and disclosure of certain transactions. The following is an explanation of the impact the adoption of these standards and interpretations has had on the financial statements of Nex Metals Explorations Ltd.

AASB 8: Operating Segments

In February 2007 the Australian Accounting Standards Board issued AASB 8 which replaced AASB 114: Segment Reporting. As a result, some of the required operating segment disclosures have changed with the addition of a possible impact on the impairment testing of goodwill allocated to the cash generating units (CGUs) of the entity. Below is an overview of the key changes and the impact on the Company's financial statements.

Measurement impact

Identification and measurement of segments — AASB 8 requires the 'management approach' to the identification measurement and disclosure of operating segments. The 'management approach' requires that operating segments be identified on the basis of internal reports that are regularly reviewed by the entity's chief operating decision maker, for the purpose of allocating resources and assessing performance. Under AASB 114, segments were identified by business and geographical areas, and only segments deriving revenue from external sources were considered.

The adoption of the 'management approach' to segment reporting has resulted in the identification of reportable segments largely consistent with the prior year.

Under AASB 8, operating segments are determined based on management reports using the 'management approach', whereas under AASB 114 financial results of such segments were recognised and measured in accordance with Australian Accounting Standards. This has not resulted in a significant change from the prior year. The Company results are viewed as the only segment as this is how they are reviewed by the chief operating decision maker.

Disclosure impact

AASB 8 requires a number of additional quantitative and qualitative disclosures, not previously required under AASB 114, where such information is utilised by the chief operating decision maker. This information is now disclosed as part of the financial statements.

AASB 101: Presentation of Financial Statements

In September 2007 the Australian Accounting Standards Board revised AASB 101 and as a result, there have been changes to the presentation and disclosure of certain information within the financial statements. Below is an overview of the key changes and the impact on the Company's financial statements.

Disclosure impact

Terminology changes — the revised version of AASB 101 contains a number of terminology changes, including the amendment of the names of the primary financial statements.

Reporting changes in equity — the revised AASB 101 requires all changes in equity arising from transactions with owners, in their capacity as owners, to be presented separately from non-owner changes in equity. Owner changes in equity are to be presented in the statement of changes in equity, with nonowner changes in equity presented in the statement of comprehensive income. The previous version of AASB 101 required that owner changes in equity and other comprehensive income be presented in the statement of changes in equity.

Notes to the Financial Statements for the year ended 30 June 2010 Continued

Summary of Significant Accounting Policies Continued

(t) Adoption of New and Revised Accounting Standards (continued)

Statement of comprehensive income — the revised AASB 101 requires all income and expenses to be presented in either one statement, the statement of comprehensive income, or two statements, a separate income statement and a statement of comprehensive income. The previous version of AASB 101 required only the presentation of a single income statement.

The Company's financial statements now contain a statement of comprehensive income.

Other comprehensive income — The revised version of AASB 101 introduces the concept of 'other comprehensive income' which comprises of income and expenses that are not recognised in profit or loss as required by other Australian Accounting Standards. Items of other comprehensive income are to be disclosed in the statement of comprehensive income. Entities are required to disclose the income tax relating to each component of other comprehensive income. The previous version of AASB 101 did not contain an equivalent concept.

New Accounting Standards for Application in Future Periods

The following standards, amendments to standards and interpretations have been identified as those that may impact the equity in the period of initial application. They are available for early adoption at 30 June 2010, but have not been applied preparing this financial report:

AASB 9 Financial Instruments includes requirements for the classification and measurement of financial assets resulting from the first part of Phase 1 of the project to replace AASB 139 Financial Instruments: Recognition and Measurement.

AASB 9 will become mandatory for the Company's 30 June 2014 financial statements. Retrospective application is generally required, although there are exceptions, particularly if the entity adopts the standard for the year ended 30 June 2012 or earlier. The Company has not yet determined the potential effect of the standard.

AASB 124 Related Party Disclosures (revised December 2009) simplifies and clarifies the intended meaning of the definition of a related party. The amendments, which will become mandatory for the Company's 30 June 2012 financial statements, are not expected to have any impact on the financial statements.

AASB 2009-5 Further amendments to Australian Accounting Standards arising from the Annual Improvements Process affect various AASBs resulting in minor changes for presentation, disclosure, recognition and measurement purposes. The amendments, which become mandatory for the Company's 30 June 2011 financial statements, are not expected to have a significant impact on the financial statements.

AASB 2009-8 Amendments to Australian Accounting Standards – Group Cash-settled Share-based Payment Transactions resolves diversity in practice regarding the attribution of cash-settled share-based payments between different entities within a group. As a result of the amendments AI 8 will be withdrawn from the application date. The amendments, which become mandatory for the Company's 30 June 2011 financial statements, are not expected to have a significant impact on the financial statements.

AASB 2009-10 Amendments to Australian Accounting Standards – Classification of Rights Issue [AASB 132] (October 2010) clarify that rights, options or warrants to acquire a fixed number of an entity's own equity instruments for a fixed amount in any currency are equity instruments if the entity offers the rights, options or warrants pro-rata to all existing owners of the same class of its own nonderivative equity instruments. The amendments, which will become mandatory for the Company's 30 June 2011 financial statements, are not expected to have any impact on the financial statements.

IFRIC 19 Extinguishing Financial Liabilities with Equity Instruments addresses the accounting by an entity when the terms of a financial liability are renegotiated and result in the entity issuing equity instruments to a creditor of the entity to extinguish all or part of the financial liability. IFRIC 19 will become mandatory for the Company's 30 June 2011 financial statements, with retrospective application required. The Company has not yet determined the potential effect of the interpretation.

		30 June 2010	30 June 200
		\$	
3.	Loss before income tax		
(a)	Revenue		
	Interest revenue	8,168	114,85
(b)	Other Income		
	Gain on foreign exchange currency	3,204	48,15
	Profit on disposal of plant and equipment	308,214	
	Sundry income	20,158	
		331,576	48,1
(c)	Expenses		
	Depreciation of plant and equipment	160,201	23,67
4.	Income tax		
(a)	No Income tax is payable by the company as it has incurred losses for income tax purposes for the year		
(b)	The prima facie income tax expense on pre-tax accounting loss from operations reconciles to the income tax expense in the financial statements as follows:		
	Loss from operations	(4,805,170)	(1,977,77
	Income tax benefit calculated at 30%	(1,441,551)	(593,33
	Permanent differences		
	Capital raising costs allowable	(24,538)	(24,53
	Non-deductible expenses	3,484	19,13
		(1,462,605)	(598,73
	Movements in unrecognised temporary differences	342,611	164,55
	Unused tax loss not recognised as a deferred tax asset	1,119,994	434,18
	Income tax attributable to operating loss	-	
(c)	Unrecognised deferred tax balances		
	The directors estimate that the potential deferred tax benefits (at 30%) not brought to account at balance date is approximately:		
	Tax losses	2,745,662	1,625,66
	Temporary differences	(179,636)	67,25
	Net deferred tax assets	2,566,026	1,692,9.
	The net deferred tax assets not brought into account will only be of a benefit to the of and amount sufficient to enable the benefits to be realised, the conditions for decomplied with and the Company is able to meet the continuity of ownership and/	eductibility imposed by the tax legisla	
5.	Remuneration of auditors		
	Audit and review of the financial report	42,750	48,2
6.	Trade and other receivables		
	Current		
	Sundry receivables	61,574	

			30 June 2010	30 June 2009
			\$	\$
7.	Other financial assets			
	Prepayments	_	56,456	55,018
8.	Property, plant and equipment	Motor Vehicles	Plant and Office Equipment	Total
		\$	\$	\$
	Year ended 30 June 2010			
	Opening net book value	105,040	191,708	296,748
	Additions	376,233	718,879	1,095,112
	Disposal proceeds	(253,000)	(634,364)	(887,364)
	Profit/(loss) on sale	8,780	299,434	308,214
	Depreciation charge for the period	(49,848)	(110,353)	(160,201)
	Closing net book value	187,205	465,304	652,509
	At 30 June 2010			
	Cost or fair value	231,830	588,287	820,117
	Accumulated depreciation	(44,625)	(122,983)	(167,608)
	Net book value	187,205	465,304	652,509
	Year ended 30 June 2009			
	Opening net book value	-	45,553	45,553
	Additions	108,597	166,276	274,873
	Depreciation charge for the period	(3,557)	(20,121)	(23,678)
	Closing net book value	105,040	191,708	296,748
	At 30 June 2009			
	Cost or fair value	108,597	223,835	332,432
	Accumulated depreciation	(3,557)	(32,127)	(35,684)
	Net book value	105,040	191,708	296,748
			30 June 2010	30 June 2009
9.	Exploration Expenditure		\$	\$
,	Opening Balance		3,942,164	2,352,754
	Costs of acquisition of interests during the financial year		245,050	2,332,734
	Writedown of acquired exploration assets		(1,056,250)	
				(709,004)
	Costs of disposal of interests during the financial year		(301,250)	
	Current year expenditure		2,452,891	587,405
	Current year expenditure written off	<u>-</u>	(2,452,891)	(587,405)
	Closing balance	<u> </u>	2,829,714	3,942,164

			30 June 2010	30 June 2009
			\$	\$
10.	Trade and other payables			
	Current			
	Trade payables (i)		414,315	256,819
	Employee entitlements		38,573	20,000
	Deposits - other	<u></u>	78,000	
		<u></u>	530,888	276,819
	(i) Trade payables are non-interest bearing and are normally settled on 30-60 day terms			
			30 June 2010	30 June 2009
			\$	\$
11.	Contributed equity			
	89,293,292 fully paid ordinary shares (2009 : 84,873,292)	_	10,771,207	9,854,157
(a)	Movements in contributed equity:			
	<u> </u>	No of Shares	Issue Price	\$
	Year ended 30 June 2009			
	Balance at 1 July 2008	76,843,292		7,901,657
	Reconciliation correction – 1 September 2008	220,000	\$0.25	•
	Conversion of options	10,000	\$0.25	2,500
	Shares issued as consideration for the acquisition of tenements – 30 June 2009	7,800,000	\$0.25	1,950,000
	Balance at 30 June 2009	84,873,292		9,854,157
	Year ended 30 June 2010			
	Balance at 1 July 2009	84,873,292		9,854,157
	Shares issued for working capital	3,585,000	\$0.20	717,000
	Conversion of options	400,000	\$0.25	100,000
	Shares issued as consideration for the acquisition of tenements – 30 June 2010	435,000	\$0.23	100,050
	Balance at 30 June 2010	89,293,292		10,771,207
(b)	Fully paid ordinary shares carry one vote per share and carry the right	to dividends.		
(c)	Movements in Options on Issue		2010	2009
	Opening halance		Number 61,471,646	Number
	Opening balance			61,481,646
	Options issued for nil consideration		3,585,000	(10,000)
	Exercise of options		(400,000)	(10,000)
	Closing Balance		64,656,646	61,471,646

		30 June 2010	30 June 2009
		\$	\$
12.	Reserves		
	Option reserve	2,234,964	2,234,964
	Option reserve		
	Balance at beginning of financial period	2,234,964	2,237,719
	Exercise of options	_,,	(2,500)
	Other adjustment	-	(255)
	Balance at end of financial period	2,234,964	2,234,964
	This option issue reserve is used to recognise both the fair value or issue price of options issue	ed.	
		30 June 2010	30 June 2009
		\$	\$
13.	Accumulated losses		
	Opening Balance	(4,687,663)	(2,709,890)
	Loss attributable to members	(4,805,170)	(1,977,773)
	Balance at end of financial period	(9,492,833)	(4,687,663)
		2010	2009
		Cents Per Share	Cents Per Share
14.	Loss per share		
	Basic loss per share:	(5.52)	(2.57)
	The loss for the period and the weighted average number of ordinary shares used in the calculations are shared as a second control of the calculation of the period and the weighted average number of ordinary shares used in the calculations.	llation of basic loss per sh	nare are as follows:
		30 June 2010	30 June 2009
		\$	\$
	Loss for the period after income tax	(4,805,170)	1,977,773
		(1,000)	.,,,,,,,
	Weighted average number of ordinary shares for the purposes of basic earnings per share	87,090,041	77,054,963
		30 June 2010	30 June 2009
15.	Commitments for expenditure	\$	\$
(a)	Operating lease commitments		
(a)	There was no operating leases through out the year.		
	mere was no operating leases through out the year.		
(b)	Exploration commitments		
	The company has certain commitments to meet minimum expenditure requirements on the mineral exploration assets it has an interest in. Outstanding exploration commitments are as follows:		
	Not later than 1 year	1,276,180	1,518,450
	Later than 1 year and not later than 2 years	1,038,662	1,226,390
	Later than 2 years and not later than 5 years	2,424,118	2,786,964
		4,738,960	5,531,804
		1,7 30,300	2,771,004

30 June 2010

30 June 2009

\$

(c) Royalty Commitments

(i) The Company has royalty obligations to Mr RW Allen pursuant to mining tenement acquisition agreements.

The royalty under the agreements are as follows:

- (a) \$1.00 per tonne for any gold bearing ore extracted from the tenements;
- (b) for uranium, 5% of the sale price if the market price is up to USD50.00 per pound, 7.5% of the sale price if the market price ranges between USD50.01 to USD99.99 per pound, and 10% of the sale price if the market price is USD100.00 or above per pound, less selling costs in all cases; and
- (c) 1% of gross sales of extracted metals for any other mineral
- ii) The Company has royalty obligations to Prumm Corporation Pty Ltd pursuant to a mining tenement acquisition agreement. The royalty under the agreement is as follows:
 - (a) for gold, at the rate of \$1.00 per tonne for any gold bearing ore extracted from the tenements;
 - (b) for uranium, at the rate of 5% of the sale price if the market price is up to USD50.00 per pound, 7.5% of the sale price if the market price ranges between USD50.01 to USD99.99 per pound, and 10% of the sale price if the market price is USD100.00 or above per pound, less selling costs in all cases;
 - (c) for gypsum, at the rate of 5% of the sale price per tonne less selling costs; and
 - (d) for nickel or any other base metal, at the rate of 5% of the gross production of the processed nickel or other base metal less selling costs.
- (iii) The Company has various royalty commitments in relation to tenements acquired in the Kookynie area during the year ended 30 June 2010. These commitments vary. Based on average grades and the budgeted areas to be mined, the Directors consider that royalties payable for the next 2-3 years will be immaterial.

16. Contingent liabilities

17.

There were no known contingent liabilities at balance date.

Rela	ted party disclosures						
Othe	Other transactions with director related entities						
Trans state	sactions with director related entities are on commercial terms no more favourable than the ${\sf d}.$	se available to other persons u	ınless otherwise				
(i)	Accounting, administration, rent & labour hire fees paid to Allens Business Group Pty Ltd, a related company of Kenneth Allen	36,053	-				
(ii)	Office rent paid to Allens Business Group Pty Ltd	-	6,000				
(iii)	Exploration consulting services paid to Mobile Gold Mining Pty Ltd and Prumm Corporation Pty Ltd, related companies of Horst Prumm *	138,063	59,865				
(iv)	Tenement administration fees paid to Absolute Tenement Services, related entity of Horst Prumm	51,700	23,525				
(v)	(v) Consulting and administration fees paid to S C Nigam & Co and Silvero, related entities of Sharad Nigam * - 18,93						
	These amounts are included in Key Management Personnel remuneration totals in Note 18, nd in the remuneration report in the Directors' Report						

(b) Directors loans

No loans existed during the year and as at balance date between the company and its directors.

		30 June 2010	30 June 2009
		\$	\$
18.	Key Management Personnel Disclosures		
(a)	Compensation of Key Management Personnel		
	Short term employee benefits	358,988	405,514
	Post employment benefits	16,605	26,397
		375,593	431,911

(b) Option holdings of Key Management Personnel

	Balance at 01/07/09	Exercise of Options	Net Sales & Purchases	Balance at 30/06/10
2010	No.	No.	No.	No.
Directors				
T F Percy	3,500,000	-	-	3,500,000
K Allen	6,250,000	(400,000)	-	5,850,000
H Prumm	4,040,000	-	-	4,040,000
K Phisitkul	3,500,000	-	-	3,500,000
	17,290,000	(400,000)		16,890,000

	Balance at 01/07/08	Net Sales & Purchases	Options issued at \$0.01	Balance held as at resignation 13/02/09	Balance at 30/06/09
2009	No.	No.			No.
Directors					
T F Percy	3,500,000	<u>-</u>	-	-	3,500,000
Sharad Nigam	6,250,000	<u>-</u>	-	6,250,000	-
K Allen	6,250,000	-	-	-	6,250,000
H Prumm	4,040,000	<u>-</u>	-	-	4,040,000
Shashwat Nigam	6,035,000	-	-	6,035,000	<u>-</u>
K Phisitkul	3,500,000	-	-	-	3,500,000
	29,575,000	-	-	12,285,000	17,290,000

(c) Shareholdings of Key Management Personnel

	Balance at 01/07/09	Exercise of Options	Net Sales and Purchases	Correction of discrepancy	Balance at 30/6/10
2010	No.	No.	No.	No.	No.
Directors					
T F Percy	1,000,000	-	-	-	1,000,000
K Allen	6,650,001	400,000	-	(20,000)	7,030,001
H Prumm	2,080,000	-	-	-	2,080,000
K Phisitkul	1,000,000	-	-	-	1,000,000
	10,730,001	400,000	-	(20,000)	11,110,001

Key Management Personnel Disclosures Continued

(c) Shareholdings of Key Management Personnel (continued)

	Balance at 01/07/08	Net Sales and Purchases	Balance held as at resignation 13/02/09	Balance at 30/6/09
2009	No.	No.		No.
Directors				
T F Percy	1,000,000	-	-	1,000,000
Sharad Nigam	6,500,001	-	6,500,001	-
K Allen	6,500,001	150,000	-	6,650,001
H Prumm	2,080,000	-	-	2,080,000
Shashwat Nigam	6,070,001	-	6,070,001	-
K Phisitkul	1,000,000	-	-	1,000,000
	23,150,003	150,000	12,570,002	10,730,001

(d) Other transactions with Key Management Personnel
Other transactions with Key Management Personnel are included in Note 17.

		30 June 2010	30 June 2009
		\$	\$
19.	Notes to the cash flow statement		
(a)	Reconciliation of cash and cash equivalents		
	Cash and cash equivalents at the end of the financial year as shown in the statement of cash flows is reconciled to the related items in the statement of financial position as follows:		
	Cash and cash at bank	443,973	3,194,256
		443,973	3,194,256
(b)	Reconciliation of loss for the year to net cash flows from		
(/	operating activities		
	Loss for the year	(4,805,170)	(1,977,773)
	Depreciation	160,201	23,678
	Profit on sale of plant and equipment	(308,214)	-
	Loss on sale of exploration project	181,250	-
	Capitalised exploration written off	1,056,250	709,004
	Changes in assets and liabilities		
	Trade and other receivables	128,517	(30,955)
	Prepayments	(1,438)	5,076
	Trade and other payables	176,069	64,174
	Net cash (used) in operating activities	(3,412,535)	(1,206,796)
(c)	Non cash financing and investing activities		
	Consideration for the acquisition of mining tenements partly satisfied by the issue of shares and options	100,050	1,950,000

30 June 2010

30 June 2009

20. Financial risk management and policies

Nex Metals Explorations Ltd's exploration activities are being funded by equity and are not exposed to significant financial risks. There are no speculative or financial derivative instruments. Funds are invested for various short term periods to match forecast cash flow requirements.

The Company holds the following financial instruments:

Financial assets

Cash and cash equivalents	443,973	3,194,256
Trade and other receivables	61,574	190,091
	505,547	3,384,347
Financial liabilities		

Trade and other payables	530,888	276,819
	530,888	276,819

The Company's principal financial instruments comprise cash and short-term deposits. The Company does not have any borrowings.

The main purpose of these financial instruments is to fund the Company's operations.

It is, and has been throughout the period under review, the Company's policy that no trading in financial instruments shall be undertaken. The main risks arising from the Company are foreign currency risk, capital risk, credit risk, liquidity risk, and interest rate risk. The Board reviews and agrees policies for managing each of these risks and they are summarised below.

Foreign Currency

Nex Metals Explorations Ltd operates internationally and is exposed to foreign exchange risk arising from currency exposure to the Laos Kip and the US Dollar. Exposure is limited to maintaining sufficient funds in the particular countries to meet expenditure commitments.

Management does not actively manage foreign exchange risk.

The Company's exposure to foreign currency risk at the reporting date was limited to an amount of \$9,076 (2009: \$3,065) held in a bank account denominated in US Dollars.

The carrying amount of the Company's financial assets and liabilities are denominated in Australian dollars.

The foreign currency risk is immaterial in terms of the possible impact on profit or loss or total equity. No sensitivity analysis has therefore been disclosed in these financial statements.

None of the foreign denominated balances are accounted for as hedges in accordance with AASB 139 therefore all foreign exchange movements would be recognised within the current period statement of comprehensive income and within equity.

Credit risk

Management does not actively manage credit risk.

Nex Metals Explorations Ltd has no significant exposure to credit risk from external parties at period end.

The maximum exposure to credit risk at the reporting date is equal to the carrying value of financial assets at 30 June 2010.

Cash at bank is held with internationally regulated banks.

Other receivables are of a low value and all amounts are current. There are no trade receivables.

(c) Capital risk

Nex Metals Explorations Ltd's objectives when managing capital are to safeguard their ability to continue as a going concern, so that they can continue to provide returns for shareholders and benefits for other stakeholders and to maintain an optimal capital structure to reduce the cost of capital. In order to maintain or adjust the capital structure, the Company may adjust the amount of dividends paid to shareholders, return capital to shareholders, issue new shares or sell assets to reduce debt.

During the year ended 30 June 2010, Nex Metals Explorations Ltd 's strategy was to keep borrowings to a minimum. The company's equity management is determined by funds required to undertake exploration activities and meet its corporate and other costs.

(d) Liquidity risk

Maturity profile of financial instruments

Prudent liquidity risk management implies maintaining sufficient cash balances and access to equity funding.

The Company's exposure to the risk of changes in market interest rates relate primarily to cash assets and floating interest rates. The Company does not have significant interest-bearing assets and is not materially exposed to changes in market interest rates.

The directors monitor the cash-burn rate of the Company on an on-going basis against budget and the maturity profiles of financial assets and liabilities to manage its liquidity risk.

As at reporting date the Company had sufficient cash reserves to meet its requirements. The Company has no access to credit standby facilities or arrangements for further funding or borrowings in place.

The financial liabilities the Company had at reporting date were trade payables incurred in the normal course of the business. These were non interest bearing and were due within the normal 30-60 days terms of creditor payments.

The following table sets out the carrying amount, by maturity, of the financial instruments including exposure to interest rate risk:

As at 30 June 2010	<1 year	1 – 5 years	Over 5 years	Total	Weighted average effective interest rate %
Financial Assets:					
Cash	443,973	-	-	443,793	4.0
Receivables & other	61,574	-	-	61,574	-
	505,547	-		505,547	-
Financial Liabilities:					
Trade payables and Advance deposits	530,888	-	-	530,888	-
	530,888	-	-	530,888	-
As at 30 June 2009	<1 year	1 – 5 years	Over 5 years	Total	Weighted average effective interest rate %
Financial Assets:					
Cash	3,194,256	-	-	3,194,256	3.0
Receivables & other	190,091	-	-	190,091	-
	3,384,347	-	-	3,384,347	-
Financial Liabilities:					
Trade payables and Advance deposits	276,819	-	-	276,819	-
	276.819			276.819	

Sensitivity analysis - interest rates

At 30 June 2010, if interest rates had changed by -/+ 80 basis points from the year end rates with all variables held constant, post-tax result for the year would have been approximately \$3,000 lower/higher mainly as a result of higher/lower interest income from cash and cash equivalents.

(e) Fair value estimation

The fair value of financial assets and liabilities must be estimated for recognition and measurement or for disclosure purposes.

The carrying value less impairment provision of trade receivables and payables are assumed to approximate their fair values due to their short term nature.

The Company's principal financial instruments consist of cash and deposits with banks, accounts receivable and trade payables. The main purpose of these non-derivative financial instruments is to finance the entity's operations.

21. Share based payments

(a) (i) Directors Options

There were no directors options issued in the year ended 30 June 2010 (2009: Nil).

(ii) Directors Options issued in the period ended 30 June 2008

During the period ended 30 June 2008, 18,000,000 options were granted to Directors of the Company. All options expire on 30 November 2012. Details of the options that were granted as compensation during the reporting period ended 30 June 2008 are as follows:

	No. of options	Value per option (cents)	Total \$
Directors options exercisable at 25 cents each	3,000,000	13.01	390,159
Directors options exercisable at 40 cents each	1,500,000	9.67	145,040
Directors options exercisable at 50 cents each	1,500,000	8.13	122,013
Directors options exercisable at 60 cents each	3,000,000	6.95	208,352
Directors options exercisable at 75 cents each	3,000,000	5.60	168,020
Directors options exercisable at \$1.00 cents each	6,000,000	4.09	245,316
	18,000,000		1,278,900

The fair value of these options has been recognised as an expense in the statement of comprehensive income.

The share options issued have been valued using the Black Scholes valuation method and the following assumptions:

Share price 25 cents

Exercisable 25 cents to \$1.00 per above

Risk free interest rate 6.11% Volatility 50%

Time to expiry 5 years and 2 months

The weighted average remaining contractual life of share options outstanding at 30 June 2010 was 2.4 years (2009: 3.4 years).

The weighted average exercise price is 34.5 cents.

No director options were exercised during year ended 30 June 2008, 2009 and 2010, and 18,000,000 director options remain on issue at the date of this report.

(b) Shares and options issued in consideration of assets and services

Year ended 30 June 2010

On 28 October 2009, 435,000 shares valued at \$100,050 were issued to vendors as part consideration for the acquisition of mineral tenements. The fair value of these tenements has been capitalised as exploration expenditure on the balance sheet.

Year ended 30 June 2009

On 30 June 2009 7,800,000 shares valued at \$1,950,000 were issued to vendors as part consideration for the acquisition of mineral tenements. The fair value of these tenements has been capitalised as exploration expenditure on the balance sheet.

(c) Expenses arising from share-based payment transactions

Total expenses arising from share-based payment transactions recognised during the period were as follows:

	2010 \$	2009 \$
Options issued to Directors	-	-
		-

22. **Segment Reporting**

The Company operates predominantly in one geographical segment, being Western Australia, and in one business segment, mineral mining and exploration and substantially all of the entity's resources are employed for this purpose. During the year ended 30 June 2009 the Company and exploration and substantially all of the entity's resources are employed for this purpose. During the year ended 30 June 2009 the Company and exploration and substantially all of the entity's resources are employed for this purpose.entered into an agreement to acquire mining interests in Laos. The value of these interests was expensed in the year ended 30 June 2009. The net loss related to exploration activities in Laos for the year ended 30 June 2010 is \$Nil (2009: \$50,000). At balance date there were no material assets or liabilities attributable to these overseas segments.

23. Subsequent events

- (a) In July and August 2010, the Company issued 390,000 shares and 1,260,000 shares at \$0.20 and \$0.175 respectively. Funds of \$78,000 for the 390,000 shares issued were received prior to 30 June 2010 and is shown as Deposits - other at Note 10.
 - In July and August 2010, 1,020,000 options were issued as free attaching options to the above share placements. These options are exercisable on or before 30 November 2011 at an exercise price of \$0.25.

There are no other matters or circumstances that have arisen since 30 June 2010 that have or may significantly affect the operations, results, or state of affairs of the Company in future financial periods.

24. **Company Details**

The registered office of the Company is:

Nex Metals Explorations Ltd Unit 2 42 Terrace Road EAST PERTH WA 6004

The principal place of business is:

Nex Metals Explorations Ltd Unit 2 42 Terrace Road EAST PERTH WA 6004

Corporate Governance

The Company has adopted systems of control and accountability as the basis for the administration of corporate governance. The Board is committed to administering the policies and procedures with openness and integrity, pursuing the true spirit of corporate governance commensurate with the Company's needs. To the extent they are applicable; the Company has adopted the Eight Essential Corporate Governance Principles and Best Practice Recommendations ("Recommendations") as published by ASX Corporate Governance Council.

Further information about the Company's corporate governance practices is set out on the Company's website at www.nexmetals.com. In accordance with the recommendations of the ASX, information published on the Company's website includes charters (for the Board and its sub-committees), codes of conduct and other policies and procedures relating to the Board and its responsibilities.

As the Company's activities develop in size, nature and scope, the size of the Board and the implementation of additional corporate governance structures will be given further consideration.

The Board sets out below its "if not, why not" report in relation to those matters of corporate governance where the Company's practices depart from the Recommendations.

Explanations for Departures from Best Practice Recommendations

Principle 1: Lay solid foundations for management and oversight

Recommendation 1.1: Companies should establish the functions reserved to the board and those delegated to senior executives and disclose those functions.

Notification of Departure:

The Company has not formally disclosed the functions reserved to the Board and those delegated to management. The appointment of the Non-Executive Chairman to the Board is formalised in writing by way of a letter of engagement.

Explanation for Departure:

The Board recognises the importance of distinguishing between the respective roles and responsibilities of the Board and management. The Board has established a framework for the management of the Company and the roles and responsibilities of the Board and management.

Due to the small size of the Board and of the Company, the Board does not consider it necessary to formally document the roles of the Board and management as these roles were clearly understood by all members of the Board and management. The Board is responsible for the strategic direction of the Company, establishing goals for management and monitoring the achievement of these goals, monitoring the financial performance of the Company, ensuring that shareholder value is increased and providing the overall corporate governance of the Company.

Recommendation 1.2: Companies should disclose the process for evaluating the performance of senior executives.

The Chairperson and/ or Managing Director is responsible for reviewing the performance of executive management at least once every calendar year with reference to the terms of their employment contact.

Recommendation 1.3: Companies should provide the information indicated in the Guide to reporting on Principle 1.

During the reporting year, an evaluation of the Managing Director, executive directors and senior executives took place as disclosed at Recommendation 1.2.

Principle 2: Structure of the board to add value

Recommendation 2.1: A majority of the board should be independent directors.

This recommendation was satisfied effective 13 September 2010, following the appointment of Mr Hock Hoo Chua to the board.

The Board of the Company currently consists of three non-executive directors and two executive directors.

Mr Thomas Percy QC is a non-executive director and satisfies the tests of independence.

Mr Ken Allen is an executive director and currently fills the role of managing director and company secretary.

Mr Horst Prumm is an executive director and currently fills the role of Exploration and Technical areas of the Company.

Mr Kasit Phistikul is a non-executive director and satisfies the tests of independence.

Mr Hock Hoo Chua is a non-executive director and satisfies the tests of independence.

The skills, experience, expertise, qualification and terms of office of each director in office at the date of the annual report is included in the Directors' Report.

The board has been structured such that its composition and size will enable it to effective discharge its responsibilities and duties. The directors have the relevant industry experience and specific expertise relevant to the Company's business and operations.

Recommendation 2.2: The chair should be an independent director

Mr Thomas Percy is the non-executive chairman and meets the Company's criteria for independence.

Recommendation 2.3: The roles of chair and chief executive officer should not be exercised by the same individual.

The role of Managing Director is separate from the chairman and therefore the company has complied with this Recommendation.

Recommendation 2.4: The board should establish a nomination committee

Notification of Departure:

There is no separate Nomination Committee.

Explanation for Departure:

The board considers that no efficiencies or other benefits would be gained by establishing a separate nomination committee. The board currently serves the role of nomination committee. Terms and conditions of employees are negotiated by the Managing Director for recommendation to the board. The board deals with any conflicts of interest that may occur when convening in the capacity of nomination committee, ensuring the director with conflicting interest is not party to the relevant discussions.

Recommendation 2.5: Companies should disclose the process for evaluating the performance of the board, its committees and individual directors.

Evaluation of the board, its committees and individual directors is held via ongoing discussions regarding the performance of the board and its directors. The Company has adopted policies and procedures concerning the evaluation and development of its directors and executives and seeks external advice where appropriate.

Recommendation 2.6: Companies should provide the information indicated in the Guide to reporting on Principle 2.

Skills, experience, expertise and term of office of each director

A profile of each director containing their skills, experience, expertise and term of office is set out in the Directors report.

Identification of independent directors and materiality thresholds

The independent directors of the Company are Thomas Percy QC, Kasit Phistikul and Hock Hoo Chua. These directors are independent as they are non-executive directors who are not members of management and are free of any business or other relationship that could materially interfere with, or could reasonably be perceived to materially interfere with, the independent exercise of their judgment.

Independence is measured having regard to the relationships listed in Box 2.1 of the Principles and Recommendations. The Company did not measure independence against set materiality thresholds due to the fact that during the reporting year the Company had not determined its materiality thresholds. However, when considering materiality the Company would consider the key factors of financial impact and market perception.

Statement concerning availability of independent professional advice

To assist independent decision making, a director may consider it necessary to obtain independent professional advice. With the consent of the Chairperson to incur such expenses, the Company will pay the reasonable expenses associated with the director obtaining such advice.

Nomination matters

The board carries out the role of the Nomination Committee. The board did not officially convene as a nomination committee during the reporting year however nomination-related matters were discussed by the board from time to time as required.

Performance evaluation

During the reporting year, the performance of executive management was reviewed with reference to the terms of their employment contact.

Selection and (re) appointment of directors

In determining candidates for the board, all directors are involved in evaluating the range of skills, experience and expertise of the existing board, considering the balance of independent directors on the board as well as skills and qualifications of potential candidate which will increase the board's effectiveness. Any appointment made by the board is subject to ratification by shareholders at the next annual general meeting.

The board recognises that board renewal is important to performance and the impact of board tenure on succession planning. Each director other than the Managing Director; must not hold office without retiring and submitting themselves for re-election past the third annual general meeting following that director's appointment or three years, whichever is longer. Re-appointment of directors is not automatic.

Principle 3: Promote ethical and responsible decision-making.

Recommendation 3.1: Companies should establish a code of conduct and disclose the code or a summary of the code as to:

- the practices necessary to maintain confidence in the company's integrity
- the practices necessary to take into account their legal obligations and the reasonable expectations of their stakeholders and;
- the responsibility and accountability of individuals for reporting and investigating reports of unethical practices.

The Company has complied with this recommendation.

A copy of the Company's code of conduct is available on the Company's website.

Recommendation 3.2: Companies should establish a policy concerning trading in Company securities by directors, senior executives and employees and disclose the policy or a summary of that policy.

The Company has complied with this recommendation.

A copy of the Company's Securities Trading Policy is available on the Company's website.

Principle 4: Safeguard integrity in the financial reporting

Recommendation 4.1 - 4.4: Audit committee

Notification of Departure:

There is no separate Audit Committee.

Explanation for Departure:

The full Board carries out the role of the Audit Committee in accordance with the Audit Committee Charter.

The Company's financial statements are prepared by external accountants and are reviewed in detail by the full Board. The Board also relies on the functions and capabilities of its external auditors to ensure proper audit of financial statements. While the Board considers this process sufficient to ensure integrity in financial reporting in the current circumstances, it will continue to monitor whether any further safeguards are required and make changes as appropriate.

Principle 5: Make timely and balanced disclosure

Recommendation 5.1: Companies should establish written policies designed to ensure compliance with ASX Listing Rule disclosure requirements and to ensure accountability at a senior executive level for that compliance and disclose those policies or a summary of those policies.

The Company has complied with this recommendation.

A disclosure policy is available on the Company's website.

Principle 6: Respect the rights of shareholders

Recommendation 6.1: Companies should design a communication policy for promoting effective communication with shareholders and encouraging their participation at general meetings and disclose their policy or a summary of that policy.

The Company has designed a communication policy for promoting effective communication with shareholders and encouraging shareholder participation at general meetings.

Recommendation 6.2: Companies should provide the information indicated in the Guide to reporting on Principle 6.

The Company is committed to open and effective communications with holders of the Company's shares, ensuring all shareholders are informed of all significant developments concerning the Company.

Principle 7: Recognise and manage risk

Recommendation 7.1: Companies should establish policies for the oversight and management of material business risks and disclose a summary of those policies.

The board determines the Company's "risk profile" and is responsible for overseeing and approving risk management strategy and policies, internal control and compliance. Where necessary, the Company draws on the expertise of external consultants to assist in dealing with and mitigating risk.

Recommendation 7.2: The board should require management to design and implement the risk management and internal control system to manage the Company's material business risks and report to it on whether those risks are being managed effectively. The Board should disclose that management has reported to it as to the effectiveness of the Company's management of its material business risks.

The board has required management to design, implement and maintain risk management and internal control systems to manage the Company's material business risks. The board also requires management to report to it confirming that those risks are being managed effectively. The board has also received a report from management regarding its effectiveness of the Company's management of its material business risks.

Recommendation 7.3: The board should disclose whether it has received assurance from the chief executive officer (or equivalent) and the chief financial officer (or equivalent) that the declaration provided in accordance with section 295A of the Corporations Act is founded on a sound system of risk management and internal control and that the system is operating effectively in all material respects in relation to financial reporting risks.

The Managing Director has provided a declaration to the board in accordance with section 295A of the Corporations Act and has assured the Board that such declaration is founded on a sound system of risk management and internal control and that the system is operating effectively in all material respects in relation to financial risk.

Principle 8: Remunerate fairly and responsibly

Recommendation 8.1: The board should establish a remuneration committee

Notification of Departure:

There is no separate Remuneration Committee.

Explanation for Departure:

Given the current size and composition of the Company, a separate remuneration committee was not considered to add any efficiency to the process of determining the levels of remuneration for the Directors and key executives. The Board considers that it is more appropriate to set aside time at two Board meetings each year to specifically address matters that would ordinarily fall to a remuneration committee. The full Board will function in accordance with the Remuneration Committee Charter. Remuneration is currently in accordance with the general principals recommended by the ASX. Non-executive Directors receive a fixed fee for their services and do not receive performance based remuneration.

Additional Information

Statement of Quoted Securities

Shareholding and Option Holding at 7 October 2010

Distribution of Shareholders and their holdings as at 7 October 2010

Category (size of holding)	Number of Shareholders	Number of Option Holders
1 – 1,000	8	10
1,001 – 5,000	92	174
5,001 – 10,000	235	112
10,001 – 100,000	428	190
100,001 – and over	93	67
	856	553

The number of shareholdings held in less than marketable parcels is 39.

Twei	nty Largest Shareholders – Ordinary Shares	No.	%
1	ALLEN KENNETH M	6,500,001	7.15%
2	FMR INV PL	6,460,000	7.10%
3	WESTERN AUST HLDGS PL	6,000,001	6.60%
4	SILVERO PL NIGAM FAM A/C	5,800,001	6.38%
5	ALLEN ROYCE WILLIAM	5,082,000	5.59%
6	ALLEN LEE	3,500,000	3.85%
7	NIGAM USHA SATYA	2,652,090	2.92%
8	PRUMM HORST EDMUND	2,000,000	2.20%
9	BARAC MATE	1,884,718	2.07%
10	SILVERO PL NIGAM & ASSOC S/F	1,087,500	1.20%
11	TOPSANDS PL	1,020,000	1.12%
12	WHITLAM ALAN WHITLAM S/F A/C	1,000,000	1.10%
13	TOPRANGE PL KEVDEN S/F A/C	1,000,000	1.10%
14	SANDHU HLDGS PL	1,000,000	1.10%
15	PERCY THOMAS FRANCIS	1,000,000	1.10%
_16	ALLEN LEE ANDREA K ALLEN A/C	1,000,000	1.10%
17	ALLEN LEE AMELIA V ALLEN A/C	1,000,000	1.10%
18	ALLEN LEE ROYCE K ALLEN A/C	1,000,000	1.10%
19	ATLANTIC GOLD EXPL PL	1,000,000	1.10%
20	PHISITKUL KASIT	1,000,000	1.10%
		50,986,311	56.08%

Twe	nty Largest Listed Optionholders – 25 cents on or before 30 November 2011	No.	%
1	WESTERN AUST HLDGS PL	3,000,001	7.07%
2	SILVERO PL NIGAM FAM A/C	2,900,001	6.83%
3	ALLEN KENNETH M	2,850,001	6.71%
4	ALLEN ROYCE WILLIAM	2,800,000	6.60%
5	ALLEN LEE	1,750,000	4.12%
6	NIGAM USHA SATYA	1,600,000	3.77%
7	TOPSANDS PL	1,204,650	2.84%
8	PRUMM HORST EDMUND	1,000,000	2.36%
9	BARAC MATE	625,000	1.47%
10	VUJCIC NIKOLA	625,000	1.47%
11	PRUMM SAMANTHA LEANNE	587,042	1.38%
12	SILVERO PL NIGAM & ASSOC S/F	543,750	1.28%
13	WHITLAM ALAN WHITLAM S/F A/C	500,000	1.18%
14	TOPRANGE PL KEVDEN S/F A/C	500,000	1.18%
15	MAYNE MATTHEW + LISA MAYNE SPER FUND A/	500,000	1.18%
16	SANDHU HLDGS PL	500,000	1.18%
17	PERCY THOMAS FRANCIS	500,000	1.18%
18	ALLEN LEE ANDREA K ALLEN A/C	500,000	1.18%
19	ALLEN LEE AMELIA V ALLEN A/C	500,000	1.18%
20	ALLEN LEE ROYCE K ALLEN A/C	500,000	1.18%
		23,485,445	55.34%

Restricted Securities

There were no restricted securities to be included in the Annual Report.

Substantial Shareholders

In accordance with section 709(1) of the Corporations Act 2001, the Company had been notified of the following substantial shareholder:

- Royce William Allen has a relevant interest in 5,600,000 fully paid ordinary shares (Notice dated 19 December 2007).
- FMR Group has a relevant interest in 6,800,000 fully paid ordinary shares (Notice dated 2 July 2009)

Voting Rights

Each ordinary share is entitled to one vote when a poll is called, otherwise each member present at a meeting or by proxy has one vote on a show of hands.

Options have no voting rights until such options are exercised as fully paid ordinary shares.

ASX Listing Rule 4.10.19

In accordance with ASX Listing Rule 4.10.19, the Company states that it has used the cash and assets in a form readily convertible to cash that it had at the time of admission in a way consistent with its business objectives. The business objective is primarily mineral exploration.

Company Secretary

The name of the company secretary is Kenneth M Allen.

Statement of Unquoted Securities

Number of Options	Number of Holders	Exercise Price	Date of Expiry
5,000,000	1	\$0.25	6/12/2011
3,000,000	6	\$0.25	30/11/2012
1,500,000	6	\$0.40	30/11/2012
1,500,000	6	\$0.50	30/11/2012
3,000,000	6	\$0.60	30/11/2012
3,000,000	6	\$0.75	30/11/2012
6,000,000	6	\$1.00	30/11/2012

ASX Listing Rule 4.10.16

In accordance with ASX Listing Rule 4.10.16, Royce William Allen holds 100 percent of the options with an exercise price of 25 cents expiring on 6 December 2011.

Nex Tenement Schedule

Project	Tenements	Holder	Shares
Lake Julia	E77/1219	Prumm Corp	100
Hampton Siding	E26/118	Nex Metals Explorations Ltd	100
Mt Monger	P26/3615	Nex Metals Explorations Ltd	100
Lake Yindarlgooda	E28/1770	Nex Metals Explorations Ltd	100
Lake Yindarlgooda	E25/339	Nex Metals Explorations Ltd	100
Dunnsville	E16/333	R W Allen	100
Norseman	E63/990	Nex Metals Explorations Ltd	100
Pipeclay Peaks	E25/362	Nex Metals Explorations Ltd	100
Grant Duff Range	E38/1781	Nex Metals Explorations Ltd	100
(Collurabbie Area)			
Kookynie East	E31/712	Nex Metals Explorations Ltd	100
Kookynie	L40/15	Kookynie Resources Pty Ltd / FMR Investments Pty Ltd	
Kookynie	L40/7	Kookynie Resources Pty Ltd / FMR Investments Pty Ltd	
Gladstone	M40/26	FMR Investments Pty Ltd	100
Niagara	M40/117	Kookynie Resources Pty Ltd / FMR Investments Pty Ltd	5 / 95
Orient Well	L40/12	Kookynie Resources Pty Ltd / FMR Investments Pty Ltd	
Kookynie	G40/3	Kookynie Resources Pty Ltd / FMR Investments Pty Ltd	
Dairy Corner Bore	L40/19	Kookynie Resources Pty Ltd / FMR Investments Pty Ltd	
Champion	M40/27	FMR Investments Pty Ltd	100
Niagara	E40/233	Kookynie Resources Pty Ltd / FMR Investments Pty Ltd	5 / 95
Butterfly	M40/148	Kookynie Resources Pty Ltd / FMR Investments Pty Ltd	51 / 49
Kookynie	M40/136	Kookynie Resources Pty Ltd / FMR Investments Pty Ltd	5 / 95
Kookynie	P40/1132	Peter Andrew Wiltshire	100
	E40/230	Kookynie Resources Pty Ltd / FMR Investments Pty Ltd	
Kookynie	L40/9	Kookynie Resources Pty Ltd / FMR Investments Pty Ltd	
Money JV	P40/1163	Latrobe Magnesium Ltd	100
Money JV	P40/1164	Latrobe Magnesium Ltd	100
Tampa	P40/1244-s	MacPherson	100
Tampa	M40/120	Kookynie Resources Pty Ltd / FMR Investments Pty Ltd	5 / 95
Kookynie	L40/14	Kookynie Resources Pty Ltd / FMR Investments Pty Ltd	
Orient Well	L40/21	Kookynie Resources Pty Ltd / FMR Investments Pty Ltd	
Kookynie	M40/192	Kookynie Resources Pty Ltd / FMR Investments Pty Ltd	
Butterfly	M40/174	Kookynie Resources Pty Ltd / FMR Investments Pty Ltd	95 / 5
Kookynie	M40/61	Kookynie Investments Pty Ltd / FMR Investments Pty Ltd	5/95
Kookynie	M40/8	Kookynie Investments Pty Ltd / FMR Investments Pty Ltd	5 / 95
Fifty Mile Well	L40/17	Kookynie Resources Pty Ltd / FMR Investments Pty Ltd	
Tampa	P40/1144	Nex Metals Explorations Ltd	100
Mt Jessop	M40/56	FMR Investments Pty Ltd	
Tampa	M40/107	Kookynie Resources Pty Ltd / FMR Investments Pty Ltd	5 / 95
Butterfly	M40/110	Kookynie Resources Pty Ltd / FMR Investments Pty Ltd	5 / 95
Desdemona	M40/151	Kookynie Resources Pty Ltd / FMR Investments Pty Ltd	5 / 95
Kookynie	M40/163	Kookynie Resources Pty Ltd / FMR Investments Pty Ltd	5 / 95
Kookynie	M40/164	Kookynie Resources Pty Ltd / FMR Investments Pty Ltd	5 / 95
Orient Well	M40/288	Kookynie Resources Pty Ltd / FMR Investments Pty Ltd	5 / 95
Orient Well	M40/289	Kookynie Resources Pty Ltd / FMR Investments Pty Ltd	5 / 95

Project	Tenements	Holder	Shares
Orient Well	M40/290	Kookynie Resources Pty Ltd / FMR Investments Pty Ltd	5/95
Orient Well	M40/291	Kookynie Resources Pty Ltd / FMR Investments Pty Ltd	5/95
Orient Well	M40/292	Kookynie Resources Pty Ltd / FMR Investments Pty Ltd	5 / 95
Orient Well	M40/293	Kookynie Resources Pty Ltd / FMR Investments Pty Ltd	5 / 95
Lubra Queen	M40/22	FMR Investments Pty Ltd	
Kookynie	M40/196	Kookynie Resources Pty Ltd / FMR Investments Pty Ltd	
Tampa	M40/209	Kookynie Resources Pty Ltd / Xstrata Nickel Australasia Pty Ltd	
Butterfly	L40/10	Kookynie Resources Pty Ltd / FMR Investments Pty Ltd	
Butterfly	L40/11	Kookynie Resources Pty Ltd / FMR Investments Pty Ltd	
Birmingham Hill	P40/1146	Peter Andrew Wiltshire	100
Mc Tavish Hill	M40/77	Hallmark, FMR Investments P/L, Kookynie Resources P/L	
Orient Well	M40/20	Kookynie Resources Pty Ltd / FMR Investments Pty Ltd	5 / 95
Coronation Well	M40/137	Kookynie Resources Pty Ltd / Xstrata Nickel Australasia Pty Ltd	
Fifty Mile Well	L40/18	Kookynie Resources Pty Ltd / FMR Investments Pty Ltd	
Dairy Corner Bore	L40/20	Kookynie Resources Pty Ltd / FMR Investments Pty Ltd	
Afghan Hill	E40/229	Kookynie Resources Pty Ltd / Xstrata Nickel Australasia Pty Ltd	51 / 49
Orient Well	G40/4	Kookynie Resources Pty Ltd / FMR Investments Pty Ltd	
Orient Well	G40/5	Kookynie Resources Pty Ltd / FMR Investments Pty Ltd	
Orient Well	G40/6	Kookynie Resources Pty Ltd / FMR Investments Pty Ltd	
Orient Well	G40/7	Kookynie Resources Pty Ltd / FMR Investments Pty Ltd	
Rise and Shine, Passby	P40/1240	Adam Frank Hill	100
StLaw			
Brittania	P40/1131	Peter Andrew Wiltshire	100
Niagara	M40/2	Peter Andrew Wiltshire	100
Butterfly	M40/101	Kookynie Resources Pty Ltd / FMR Investments Pty Ltd	5 / 95
Niagara	P40/1158	Kookynie Resources Pty Ltd	100
Money JV	P40/1159	Kookynie Resources Pty Ltd / Latrobe Magnesium	
Money JV	P40/1160	Kookynie Resources Pty Ltd	100
Money JV	P40/1161	Kookynie Resources P/L, FMR Investments P/L, Latrobe Magnesium	
Money JV	P40/1162	Kookynie Resources P/L, FMR Investments P/L, Latrobe Magnesium	
Kookynie	P40/1172	Kookynie Resources Pty Ltd / FMR Investments Pty Ltd	
Butterfly	P40/1175	Kookynie Resources Pty Ltd / FMR Investments Pty Ltd	
Afghan Hill	P40/1189	Kookynie Resources Pty Ltd / Xstrata Nickel Australasia Pty Ltd	
Niagara	P40/1169	Kookynie Resources Pty Ltd / FMR Investments Pty Ltd	
Puzzle	P40/1176	Kookynie Resources Pty Ltd / FMR Investments Pty Ltd	
Puzzle	P40/1179	Kookynie Resources Pty Ltd / FMR Investments Pty Ltd	
Niagara	P40/1180	Kookynie Resources Pty Ltd / FMR Investments Pty Ltd	
Afghan Hill	P40/1188	Kookynie Resources Pty Ltd / Xstrata Nickel Australasia Pty Ltd	
Afghan Hill	P40/1190	Kookynie Resources Pty Ltd / Xstrata Nickel Australasia Pty Ltd	
Afghan Hill	P40/1191	Kookynie Resources Pty Ltd / Xstrata Nickel Australasia Pty Ltd	
Fenceline	P40/1195	Kookynie Resources Pty Ltd / Xstrata Nickel Australasia Pty Ltd	
Fenceline	P40/1196	Kookynie Resources Pty Ltd / Xstrata Nickel Australasia Pty Ltd	
Money JV, Desdemona	P40/1184	Kookynie Resources Pty Ltd / FMR Investments Pty Ltd	
Butterfly	P40/1182	Kookynie Resources Pty Ltd / FMR Investments Pty Ltd	
Orient Well	L40/22	Kookynie Resources Pty Ltd / FMR Investments Pty Ltd	
Tampa	P40/1243	Peter Andrew Wiltshire	
Tampa	P40/1242	Peter Andrew Wiltshire	

Project	Tenements	Holder	Shares
Butterfly South	P40/1246	Peter Andrew Wiltshire	
Butterfly	M40/3	Kookynie / FMR / Atlantic Gold Exploration Pty Ltd	2.5 / 47.5 / 50
Double Jay (Tam	pa) M40/94	Trevor Charles MacPherson	100
Niagara	E40/232	Kookynie Resources Pty Ltd / FMR Investments Pty Ltd	5 / 95
Kookynie South	E40/281	Nex Metals Explorations Ltd	100
Niagara	E40/282	Nex Metals Explorations Ltd	100
Niagara Dam	E40/286	Nex Metals Explorations Ltd	100
Christmas Well	E39/1584	Nex Metals Explorations Ltd	100
Desdemona	E40/291	Nex Metals Explorations Ltd	100
Donkey Rocks	E40/292	Nex Metals Explorations Ltd	100
Yundamindera	E39/1329	Archimedes Mining Pty Ltd	100
Yundamindera	M39/410	Saracen Gold Mines Pty Ltd	100
Yundamindera	M39/274	Saracen Gold Mines Pty Ltd	100
Yundamindera	M39/839	Saracen Gold Mines Pty Ltd	100
Yundamindera	M39/840	Saracen Gold Mines Pty Ltd	100
Yundamindera	E39/1323	Wayne Craig VanBlitterswyk	100
Yundamindera	E39/1353	Wayne Craig VanBlitterswyk	100
Yundamindera	M39/84	Saracen Gold Mines Pty Ltd	100
Yundamindera	M39/407	Saracen Gold Mines Pty Ltd	100
Yundamindera	M39/408	Saracen Gold Mines Pty Ltd	100
Yundamindera	M39/409	Saracen Gold Mines Pty Ltd	100
Yundamindera	M39/406	Saracen Gold Mines Pty Ltd	100
Yundamindera	P39/5014	Nex Metals Explorations Ltd	100

This page intentionally left blank





ABN 63 124 706 449